

Journal of Advanced Research in Fluid Mechanics and Thermal Sciences

Journal homepage: www.akademiabaru.com/arfmts.html ISSN: 2289-7879



Experimental Assessment of a Novel Eutectic Binary Molten Salt-based Hexagonal Boron Nitride Nanocomposite as a Promising PCM with Enhanced Specific Heat Capacity



Navid Aslfattahi^{1,*}, R. Saidur^{2,3}, Nor Azwadi Che Sidik⁴, Mohd Faizul Mohd Sabri¹, Md. Hasan Zahir⁵

- 1 Department of Mechanical Engineering, Faculty of Engineering, University of Malaya, 50603, Kuala Lumpur, Malaysia
- Research Center for Nano-Materials and Energy Technology (RCNMET), School of Science and Technology, Sunway University, Bandar Sunway, Petaling Jaya, 47500, Selangor Darul Ehsan, Malaysia
- Department of Engineering, Lancaster University, Lancaster, LA1 4YW, United Kingdom
- Malaysia Japan International Institute of Technology (MJIIT), University Teknology Malaysia, Jalan Sultan Yahya Petra, 54100 Kuala Lumpur, Malaysia
- ⁵ Center of Research Excellence in Renewable Energy (CoRERE), King Fahd University of Petroleum & Minerals (KFUPM), Dhahran 31261, Saudi

ARTICLE INFO

ABSTRACT

Article history:

Received 15 December 2019 Received in revised form 15 January 2020 Accepted 26 January 2020 Available online 25 March 2020

In this study, novel nanocomposites containing the pre-defined mass ratio of binary molten salt (NaNO₃-KNO₃: 60-40 wt.%) dispersed with hexagonal boron nitride (hBN) nanoparticles with nominal size of 70 nm, were prepared through one-phase preparation method. Four different types of samples including pure binary molten salt and binary molten salt-based hBN nanocomposites with loading concentrations of 0.5, 1 and 1.5 wt.% were prepared. The proposed amount of sodium nitrate and potassium nitrate was added to certain amount of DI water, comprising with 0.5, 1 and 1.5 wt.% concentration of hBN nanoparticles. Scanning electronic microscopy (SEM) was conducted to evaluate the uniformity of the synthesized binary molten salt-based hBN nanocomposites. The SEM images revealed uniform dispersion of hexagonal boron nitride nanoparticles and fractal-like structures were observed clearly. Specific heat capacity (c_p) and melting temperature measurements were performed using a differential scanning calorimetry (DSC). The experimental achieved data for melting temperature proved that hexagonal boron nitride nanoparticles do not affect the melting temperature of the synthesized nanocomposites. The experimentally achieved data for the average c_p values of the binary molten salt in solid and liquid phases were 1.14 and 1.13 J/g K, respectively. While, the average c_p values for the binary molten salt-based hBN nanocomposite with the highest loading concentration of nanoparticles (1.5 wt.%) in solid and liquid phases were 2 and 3.17 J/g K, respectively. The measured average c_0 value in the liquid phase for binary molten salt-based hBN nanocomposite with the highest loading concentration (1.5 wt.%) of nanoparticles revealed enhancement of ~180% in comparison with pure binary molten salt. Thermal stability measurements expressed enhancement of thermal stability in binary molten salt induced with hBN nanoparticles. Binary molten salt-based hBN nanocomposite with loading concentration of 1.5 wt.% represented ~16% enhancement in thermal stability over the binary molten salt.

E-mail address: navid.fth87@yahoo.com (Navid Aslfattahi)

https://doi.org/10.37934/arfmts.68.1.7385

^{*} Corresponding author.



Keywords:

Molten salt; hBN; TES; Specific heat capacity; PCM

Copyright © 2020 PENERBIT AKADEMIA BARU - All rights reserved

1. Introduction

Over the past decades the world energy demand (fossil-based energy) has increased excessively due to the development of the globe economy and enhancement of 60% is anticipated in the energy demand by 2030 [1]. Renewable energy sources are promising replacements for petroleum resources. The significance of solar energy as a noticeable clean source of renewable energy is elucidated [2]. Solar energy is considered as eco-friendly abundant sorce of energy with expectation of suppling the 70% of the world energy demand by 2100 [3]. Capturing the solar radiation energy by using solar thermal systems depends on the efficient conversion of the thermal energy from sun. Accessibility to broad range of operation temperatures in solar thermal systems can be achieved by improvement of the efficent light-to-heat conversion process in high temperatures (above 300 °C). In solar thermal systems, thermal energy storage (TES) medium and heat transfer fluids (HTFs), play dominant role, since the thermal storage and transporting the thermal energy occurs through these critical components. Improvement in the efficiency of the solar thermal systems can be obtained by using nanofluids as promising HTFs as effective medium to absorb the solar radiation consequently [4]. Conventional HTFs such as water and industrial oils with addition of nanoparticles as practical nanofluids have been studied extensively in terms of thermal storage and thermal conductivity [5]. However, the conventional HTFs are not applicable for several industrial processes and concentrated solar thermal systems that require the application of the fluids at higher temperatures due to the limitation in operation temperatures. Lower thermal stability up to 400 °C is another drawback of conventional nanofluids. These issues have attracted scientists to study new class of nanofluids to overcome the operation temperature limitations with improved efficiency in TES [6]. The enhancement of the theoretical thermodynamic efficiency (The Carnot efficiency) can be obtained from 50 to 65% by increasing the operation temperature from 300-400 °C to 560 °C [7]. Molten salts are capable candidates to be considered as working fluids at high temperatures (up to 600 °C) [8, 9]. High temperature stability of the molten salts can significantly improve the thermodynamic efficiency of the systems that utilize these TES materials as working fluid, especially in concentrated solar power (CSP) system the cost of the generated electricity will be reduced drastically [7]. Molten salts are naturally abundant and environmentally safe with lower price compared with conventional TES materials. However, poor thermophysical properties of the molten salts, particularly specific heat capacity (cp is less than 2 kJ/kg °C) is important challenge in terms of using molten salts as TES materials [8, 10]. Nanoparticles dispersion can enhance the specific heat capacity of the nanofluids when they are doped into a fluid mixture. Nelson et al., [11] reported 50% enhancement in the specific heat capacity of the polyalphaolefin (PAO)-based graphite nanofluids with loading concentration of 0.6 wt.%. In a research work conducted by Shin and Banerjee [12], they revealed 15% and 26% enhancement in the specific heat capacity of molten salt-based silica nanofluids with loading concentration of 1 wt.% of silica nanoparticles. Bridge et al., [13] represented enhancement of 30% in the specific heat capacity of the ionic liquid mixture-based Al₂O₃ nanofluids with loading concentration of less than 2.5 wt.%. Chieruzzi et al., [14] investigated the effects of different types of nanoparticles including Al₂O₃ and hybrid SiO₂-Al₂O₃ on the specific heat capacity of a binary molten salt (NaNO₃-KNO₃ 60:40 wt.%) in the loading concentrations of 0.5, 1 and 1.5 wt.%. They reported enhancement of 15 to 57% in the specific heat capacity (solid phase) and enhancement of 1 to 22% in the specific heat capacity (liquid phase). Dudda et al., [15] evaluated the effects of the



nanoparticles on the specific heat capacity of a binary nitrate salt eutectic. They prepared binary molten salt-based SiO_2 nanoparticles in the loading concentration of 1 wt.% and with variety of the nanoparticles size consisting of 5, 10, 30 and 60 nm. They reported enhancements of 8, 12, 19 and 27% in the specific heat capacity for the nanoparticle sizes of 5, 10, 30 and 60 nm, respectively. Enhancement of 13% in specific heat capacity of a ternary nitrate salt doped with SiO_2 nanoparticles (loading concentration of 1 wt.%) was reported by Seo *et al.*, [16]. Influence of the MWCNT and Au nanoparticles on the specific heat capacity of the binary molten salt was investigated by Liu *et al.*, [17] extensively. They proved that application of MWCNT and Au nanoparticles to the binary molten salts can remarkably increase the specific heat capacity by a factor approaching 100%. However, In a research study conducted by Chierruzi *et al.*, [18], they reported reduction of 16.4% in c_p value for solar salt induced with 0.5 wt.% of SiO_2 nanoparticles in solid phase as well as 19.3% decrease in c_p value in liquid phase. They proved the reduction of 14.4% and 15.6% in c_p value for solar salt mixture with TiO_2 nanoparticles in the solid and liquid phases, respecticely.

Hexagonal boron nitride (hBN) has attracted great attention of the scientists due to the high thermal conductivity, a large band gap (almost 5.9 eV) and low density with promising performance for the applications in thermal interface materials (TIMs) [19, 20]. Fang et al., [21] utilized hexagonal boron nitride as a filler in paraffin-based composite phase change materials. They proved that the inclusion of 10 wt.% hBN in the composite will cause enhancement in thermal conductivity by up to 60% and decrease in latent heat of fusion by less than 12%. Su et al., [22] introduced hexagonal boron nitride nanoparticles to the eutectic mixture of n-octadecane (ODE) and stearic acid (SA) as phase change materials to investigate the thermal properties of the composite PCM (CPCM). They reported that the thermal conductivity of the eutectic SA-ODE composite PCM with loading concentration of 10 wt.% of the hBN nanoparticles increased, whereas their latent heat of fusion decreased slightly.

The present study, investigates the effects of the hexagonal boron nitride nanoparticles in thermophysical properties of binary nitrate base molten salt. A conventional binary molten salt (NaNO₃-KNO₃: 60-40 wt.%) is utilized as a base fluid and the suspended nanoparticles are hBN nanoparticles in three different loading concentrations of 0.5, 1 and 1.5 wt.%. Investigation of the thermo-physical properties, including specific heat capacity (c_p) and thermal durability of the eutectic binary molten salt-based hBN nanocomposite as PCMs is the first study to the best of authors' knowledge. Well-dispersed binary molten salt-based hBN nanocomposite was synthesized in one-phase preparation method. The specific heat capacity (c_p) and melting temperature of alkali binary molten salt with/without nanoparticles were measured using DSC. Measured specific heat capacity (c_p) of the synthesized binary molten salt was compared with literature to verify the accuracy. The nanostructures of the synthesized binary molten salt with/without NPs were observed using SEM images.

2. Methodology

2.1 Materials

Potassium nitrate (KNO₃) with molar mass of 101.1 g/mol was procured from Merck company. Sodium nitrate (NaNO₃) with molar mass of 84.99 g/mol was supplied by R&M Chemicals company. Hexagonal boron nitride (hBN) nano powder with average particle size of 70 nm and purity of 99% procurement was through Lower Friction company.



2.2 Preparation of Eutectic Alkali Binary Molten Salt-based hBN Nanocomposites

Purity and the average particle size (70 nm) of the hexagonal boron nitride (hBN) was confirmed with the supplier [23]. The method of synthesizing the eutectic alkali binary molten salt is similar to that adopted by Shin and Banerjee [12] consisting of some modifications in the method. Initially, 6 g of sodium nitrate (NaNO₃) was measured by using microbalance (TX323L, UNIBLOC) and added to a glass beaker (of 100 ml volume). Then 50 ml of deionized (DI) water was added to the beaker, followed by stirring the solution on the hot plate (RCT BASIC, IKA) at 600 rpm. The temperature of hot plate was maintained at 50 °C to assure the uniform dissolving of the sodium nitrate in DI water. Afterward, 4 g of potassium nitrate (KNO₃) was added to the beaker, followed by stirring for 15 minutes at 600 rpm. Finally, the resultant solution was sonicated by using probe sonicator (FS-1200N) for 60 minutes with on/off time of 7/3 seconds and power of 70%. Synthesizing the binary molten salt-based hBN nanocomposite with different loading concentrations of nanoparticles consisting of 0.5, 1 and 1.5 wt.% was followed by adopting same protocol (one-phase preparation) for all samples to assure the uniform synthesis method. For synthesizing binary molten salt-based hBN nanocomposite with loading concentration of 0.5 wt.% of nanoparticles, 570 mg of NaNO₃ and 380 mg of KNO₃ were added to the beaker followed by addition of 50 mg of hBN. Then, 50 ml of DI water was added to the beaker, followed by stirring the solution on the hot plate at 600 rpm for 1 h in the maintained temperature of 50 °C. Probe sonication was conducted for 60 minutes with on/off time of 7/3 seconds and power of 70%. Same method was conducted for preparation of binary molten salt-based hBN nanocomposite with loading concentrations of 1 and 1.5 wt.%. The utilized amount of NaNO₃ and KNO₃ for the synthesis of binary molten salt-based hBN nanocomposite with loading concentration of 1 wt.% was 540 and 360 mg respectively including the addition of 100 mg of hBN nanoparticles. Addition of 150 mg of hBN nanoparticles was considered for the binary molten saltbased hBN nanocomposite with loading concentration of 1.5 wt.%. The utilized amount of NaNO₃ and KNO₃ for the preparation of the mixture with loading concentration of 1.5 wt.% was 510 and 340 mg, respectively.

2.3 Characterization Method

2.3.1 Morphology and elemental analysis of the binary molten salt-based hBN nanocomposites

Morphology and homogeneity of the synthesized alkali binary molten salt-based hBN phase change materials were checked through scanning electronic microscopy (VEGA3, TESCAN) and energy-dispersive x-ray spectroscopy (EDX, OXFORD INSTRUMENT). Digital Ion coater (COXEM Co, SPT-20) was utilized for Pt coating of the samples in the fixed current of 3 mA for 300 seconds for the purpose of SEM imaging.

2.3.2 Specific heat capacity (c_p) and melting temperature measurements

In this study, the specific heat capacity (c_p) and melting temperature measurements of the pure binary molten salt and alkali binary molten salt-based hBN nanocomposites are performed using a differential scanning calorimetry (DSC). DSC-8000 (Perkin Elmer, USA) is a double-furnace, power compensation DSC with greater sensitivity and accuracy instrument. The colorimetric and temperature accuracy of the above-mentioned DSC is considered as <±0.2% and ±0.05 °C, respectively. The measurements are conducted using aluminum crucibles of 40 μ l. The temperature range for measurements is between 25-500 °C with the heating rate of 10 °C/min. The c_p values and melting temperature analysis was through Pyris software.



2.3.3 Thermal durability characterization


Thermogravimetric analysis (TGA) of the pure binary molten salt and alkali binary molten salt-based hBN nanocomposites are conducted using Perkin Elmer TGA 4000. A 180 μ l alumina crucible (with temp. ~1750 °C) under an ultra-high pure nitrogen gas flow of 19.8 ml/min with the gas pressure of 2.6 bar is selected to examine the samples. The utilized heating rate is 10 °C/min for raising the temperature from 30 to 850 °C. About 12 mg of the synthesized samples is used for the decomposition temperature measurement. The obtained data is analyzed using Pyris Software.


3. Results


3.1 Morphological Characterization of Alkali Binary Molten Salt-based hBN Nanocomposites


Scanning electronic microscopy (SEM) and energy-dispersive x-ray spectroscopy (EDX) were performed to evaluate the homogeneity and dispersion of nanoparticles in the synthesized alkali binary molten salt-based hBN nanocomposites and elemental analysis, respectively. The flat surface area of the nitrate materials and existence of some holes in the surface area can be observed from Figure 1(a, b). Uniform structure of the synthesized binary molten salt and smooth corners can be observed from Figure 1(b), which is in agreement with the morphology analysis performed by Huang et al., [24] for the same binary molten salt mixture. EDX spectroscopy analysis for the binary molten salt represented the existence of ~15.7, ~7.7, ~19.7 and ~57 weight% of sodium, potassium, nitrogen and oxygen, respectively. Atomic% value for sodium, potassium, nitrogen and oxygen was found ~11.7, ~3.3, ~24 and ~61, respectively. Energy-dispersive spectroscopy analysis for synthesized alkali binary molten salt-based hBN nanocomposite in three different loading concentrations of nanoparticles indicated good dispersion of nanoparticles in the matrix of molten salt. Figure 1(c, d) show SEM images of synthesized binary molten salt-based hBN nanocomposites with loading concentration of 0.5 wt.% of nanoparticles. Chain-like structures due to the presence of hBN nanoparticles are evident in the achieved images. EDX results for nanocomposites with loading concentration of 0.5 wt.%, indicated the values of ~12.3, ~9.6, ~19.5, ~53.1 and ~5.3 weight% for sodium, potassium, nitrogen, oxygen and boron, respectively. The achieved weight% values of the components is in good agreement with the pre-defined mass fraction of utilized materials. The achieved atomic% values for sodium, potassium, nitrogen, oxygen and boron, were ~8.9, ~4.1, ~23.2, ~55.3 and ~8.52, respectively. The same trends of the weight% and atomic% was acquired for binary molten salt-based hBN nanocomposites, from Figure 1(e, f) and Figure 1(g, h) which represents uniformity of the synthesized samples. The acquired atomic% for boron in the binary molten saltbased hBN nanocomposites with loading concentrations of 1 and 1.5 wt.% was ~11.1 and ~14.5, respectively that proved the accuracy of the synthesized samples. Fractal-like structures due to the presence of hBN nanoparticles are clear in the SEM images [25].























Fig. 1. Scanning electronic microscopy (SEM) images for (a, b) pure binary molten salt (c,d) synthesized binary molten salt-based hBN nanocomposite with loading concentration of 0.5 wt.% (e,f) synthesized binary molten salt-based hBN nanocomposite with loading concentration of 1 wt.% (g,h) synthesized binary molten salt-based hBN nanocomposite with loading concentration of 1.5 wt.%

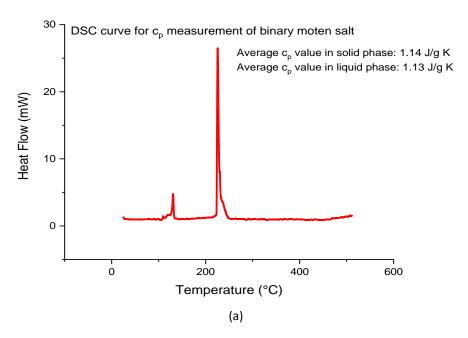


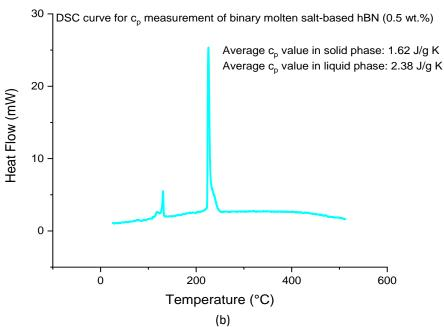
3.2 Specific Heat Capacity (cp) Characterization

Specific heat capacity (c_p) and melting temperature of the samples were measured using differential scanning calorimetry (DSC-8000, Perkin Elmer, USA). DSC curves for the binary molten salt and binary molten salt-based hBN nanocomposites are shown in Figure 2. The results are represented as a function of temperature. To verify the accuracy of the measurement method, the melting temperature of the pure eutectic binary molten salt was measured and compared with literature data. The estimation of measurement uncertainty is 1.5%. The measured value for melting temperature of binary molten salt was ~225.6 °C which is in good agreement with the reported value in literature (222 °C) [10]. The acquired melting temperature for the binary molten salt-based hBN nanocomposites with concentrations of 0.5, 1 and 1.5 wt.% was ~225 °C, which revealed that hBN nanoparticles do not affect the melting temperature of the synthesized samples. Figure 2(a) demonstrates the obtained DSC curve for c_p measurement of the binary molten salt with the average value of 1.14 J/g K (solid phase) and 1.13 J/g K (liquid phase). The achieved c_p value for the binary molten salt is in agreement with the literature [24]. The measurement uncertainty of c_p value in the present work is in the range of ~1% which is based on the higher operating temperature (up to ~500 $^{\circ}$ C). The experimentally achieved data for the average c_{p} value of the binary molten salt-based hBN nanocomposite with loading concentration of 0.5 wt.% proved ~42% (1.62 J/g K) and ~110% (2.38 J/g K) enhancements compared with the binary molten salt in the solid and liquid phases, respectively (Figure 2(b)). In the present research work, enhancements of ~44% (1.64 J/g K) and ~75% (2 J/g K) were obtained for average c_p value in the solid phase of binary molten salt-based hBN nanocomposites with loading concentrations of 1 and 1.5 wt.% (Figure 2(c, d)). The achieved average c_p value for the binary molten salt-based hBN nanocomposite with loading concentration of 1 wt.% in the liquid phase revealed ~118% enhancement over the binary molten salt without nanoparticles (Figure 2(c)). The measured average c_p value of the binary molten salt-based hBN nanocomposite with loading concentration of 1.5 wt.% in the liquid phase represented promising enhancement of ~180 % in comparison with pure binary molten salt (Figure 2(d)).

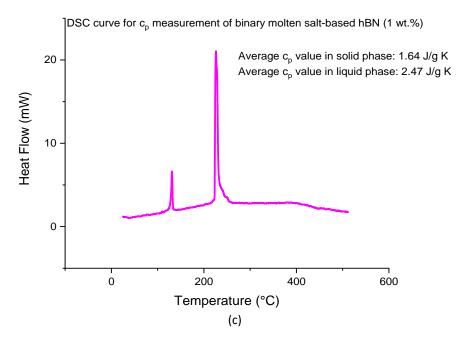
In this study, the addition of hexagonal boron nitride to the binary molten salt proved promising enhancements in the average value of specific heat capacity (c_p). The highest enhancement was obtained for the binary molten salt-based hBN nanocomposite with loading concentration of 1.5 wt.%. In a general model proposed by Shin, Tiznobaik and Banerjee [26], the enhancement in the c_p value is associated with fractal-like structures in MSBNFs which is composed of ions of the inorganic salts. The fractal-like structures of the synthesized samples in this study are clear from SEM images in Figure 1 which represent the reasoning phenomenon in agreement with the proposed model by Shin *et al.*, [26] for the specific heat capacity (c_p) enhancement mechanism.











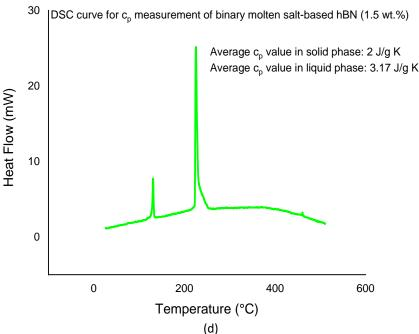


Fig. 2. DSC curve for c_p measurements of (a) binary molten salt (b) binary molten salt-based hBN nanocomposite (0.5 wt.%) (c) binary molten salt-based hBN nanocomposite (1 wt.%) (d) binary molten salt-based hBN nanocomposite (1.5 wt.%)

3.3 Thermal Stability Characterization

Thermogravimetric analysis (TGA) was employed to measure mass loss and thermal stability. Heating rate was fixed at 10 °C/min and the measurements were performed at temperature range of 30-850 °C. The experimentally achieved results (Figure 3) indicated increment of thermal stability for nanocomposites in compare with pure binary molten salt. Figure 3 revealed that the thermal decomposition in the binary molten salt starts from ~560 °C, while the beginning of decomposition temperatures for binary molten salt-based hBN nanocomposites with loading concentrations of 0.5,



1 and 1.5 wt.% are ~639, ~642 and ~652°C. Smooth decomposition performance can be observed from Figure 3 with introduction of more amount of hBN nanoparticles into the binary molten salt. Binary molten salt-based hBN nanocomposite with loading concentration of 1.5 wt.% represented ~16% enhancement in thermal stability over the binary molten salt. The chain-like structures (SEM images) due to presence of hBN nanoparticles and interfacial interacting between binary molten salt molecules and induced nanoparticles might be the consequent of enhancement in thermal stability.

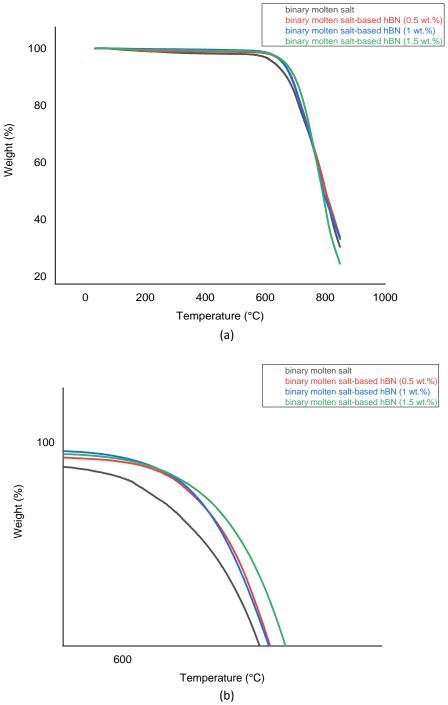


Fig. 3. Thermal stability measurements of binary molten salt and binary molten salt-based hBN nanocomposites in three different concentrations (a) TGA curve for all samples (b) enlarged area of beginning of decomposition in TGA curve



4. Conclusions

In conclusion, the eutectic alkali binary molten salt-based hBN phase change materials with loading concentrations of 0.5, 1 and 1.5 wt.% and pure eutectic binary molten salt were synthesized using one-phase method. The alkali binary molten salt with/without nanoparticles were mixed physically (stirring), followed by mixing by using probe sonicator. The resultant samples were in welldispersed circumstances. Scanning electronic microscopy (SEM) and energy-dispersive x-ray (EDX) indicated chain-like structures in the resultant nanofluid and elemental analysis using EDX proved good dispersion of hexagonal boron nitride nanoparticles. Specific heat capacity (c_p) and melting temperature measurements were performed by using DSC. The experimentally achieved data for melting temperature of the pure binary molten salt and binary molten salt-based hBN nanocomposites with concentrations of 0.5, 1 and 1.5 wt.% was ~225 °C, which revealed that hBN nanoparticles do not affect the melting temperature of the synthesized samples. The average specific heat capacity (c₂) was measured for binary molten salt with/without nanoparticles in solid and liquid phases. The experimentally achieved data for average c_p values of the binary molten salt in solid and liquid phases were 1.14 and 1.13 J/g K, respectively. While, the average c_p values for the binary molten salt-based hBN nanocomposites with the highest loading concentration of nanoparticles (1.5 wt.%) in solid and liquid phases were 2 and 3.17 J/g K, respectively. The measured average c_p value of the binary molten salt-based hBN nanocomposite with loading concentration of 1.5 wt.% in the liquid phase represented promising enhancement of ~180% in comparison with pure binary molten salt. Thermal stability measurements expressed enhancement of thermal stability in binary molten salt induced with hBN nanoparticles. Binary molten salt-based hBN nanocomposite with loading concentration of 1.5 wt.% represented ~16% enhancement in thermal stability over the binary molten salt.

Acknowledgement

R. Saidur would like to acknowledge the financial support provided by the Sunway University through the project no# STR-RCTR-RCNMET-001-2019".

References

- [1] Kuang, Yonghong, Yongjun Zhang, Bin Zhou, Canbing Li, Yijia Cao, Lijuan Li, and Long Zeng. "A review of renewable energy utilization in islands." *Renewable and Sustainable Energy Reviews* 59 (2016): 504-513. https://doi.org/10.1016/j.rser.2016.01.014
- [2] Thirugnanasambandam, Mirunalini, Selvarasan Iniyan, and Ranko Goic. "A review of solar thermal technologies." *Renewable and sustainable energy reviews* 14, no. 1 (2010): 312-322. https://doi.org/10.1016/j.rser.2009.07.014
- [3] Quoilin, Sylvain, Martijn Van Den Broek, Sébastien Declaye, Pierre Dewallef, and Vincent Lemort. "Technoeconomic survey of Organic Rankine Cycle (ORC) systems." *Renewable and Sustainable Energy Reviews* 22 (2013): 168-186.
 - https://doi.org/10.1016/j.rser.2013.01.028
- [4] Li, X. C., J. M. Zhao, C. C. Wang, and L. H. Liu. "Improved transmission method for measuring the optical extinction coefficient of micro/nano particle suspensions." *Applied optics* 55, no. 29 (2016): 8171-8179. https://doi.org/10.1364/AO.55.008171
- [5] Kalogirou, Soteris A. "Solar thermal collectors and applications." *Progress in energy and combustion science* 30, no. 3 (2004): 231-295. https://doi.org/10.1016/j.pecs.2004.02.001
- [6] Aslfattahi, Navid, R. Saidur, A. Arifutzzaman, Rad Sadri, Nuno Bimbo, Mohd Faizul Mohd Sabri, Philip A. Maughan et al. "Experimental investigation of energy storage properties and thermal conductivity of a novel organic phase change material/MXene as A new class of nanocomposites." *Journal of Energy Storage* 27 (2020): 101115. https://doi.org/10.1016/j.est.2019.101115



- [7] Tiznobaik, Hani, and Donghyun Shin. "Enhanced specific heat capacity of high-temperature molten salt-based nanofluids." *International Journal of Heat and Mass Transfer* 57, no. 2 (2013): 542-548. https://doi.org/10.1016/j.ijheatmasstransfer.2012.10.062
- [8] Janz, George J. Physical properties data compilations relevant to energy storage...: data on additional single and multi-componant salt systems. Molten salts. Vol. 4. US Dept. of Commerce, National Bureau of Standards: for sale by the Supt. of Docs., US Govt. Print. Off., 1981. https://doi.org/10.6028/NBS.NSRDS.61p4
- [9] Aslfattahi, Navid, Saidur Rahman, Mohd Faizul Mohd Sabri, and A. Arifutzzaman. "Experimental Investigation of Thermal Stability and Enthalpy of Eutectic Alkali Metal Solar Salt Dispersed with MgO Nanoparticles." *International Journal of Arts and Technology* 10, no. 6 (2019): 1112-1119. https://doi.org/10.14716/ijtech.v10i6.3568
- [10] Ahmad Tajuddin Mohamad, Nor Azwadi Che Sidik, and Mohammed Raad Abdulwahab. "The Significant Effect of Graphene on Inorganic Salt Hydrated Phase Change Material Thermal Physical Enhancement." *Journal of Advanced Research Design* 59, no. 1 (2019): 1-10.
- [11] Araki, N., M. Matsuura, A. Makino, T. Hirata, and Y. Kato. "Measurement of thermophysical properties of molten salts: mixtures of alkaline carbonate salts." *International journal of thermophysics* 9, no. 6 (1988): 1071-1080. https://doi.org/10.1007/BF01133274
- [12] Nelson, Ian C., Debjyoti Banerjee, and Rengasamy Ponnappan. "Flow loop experiments using polyalphaolefin nanofluids." *Journal of thermophysics and heat transfer* 23, no. 4 (2009): 752-761. https://doi.org/10.2514/1.31033
- [13] Shin, Donghyun, and Debjyoti Banerjee. "Enhancement of specific heat capacity of high-temperature silicananofluids synthesized in alkali chloride salt eutectics for solar thermal-energy storage applications." *International journal of heat and mass transfer* 54, no. 5-6 (2011): 1064-1070. https://doi.org/10.1016/j.ijheatmasstransfer.2010.11.017
- [14] Bridges, Nicholas J., Ann E. Visser, and Elise B. Fox. "Potential of nanoparticle-enhanced ionic liquids (NEILs) as advanced heat-transfer fluids." *Energy & Fuels* 25, no. 10 (2011): 4862-4864. https://doi.org/10.1021/ef2012084
- [15] Chieruzzi, Manila, Gian F. Cerritelli, Adio Miliozzi, and José M. Kenny. "Effect of nanoparticles on heat capacity of nanofluids based on molten salts as PCM for thermal energy storage." *Nanoscale research letters* 8, no. 1 (2013): 448.
 - https://doi.org/10.1186/1556-276X-8-448
- [16] Dudda, Bharath, and Donghyun Shin. "Effect of nanoparticle dispersion on specific heat capacity of a binary nitrate salt eutectic for concentrated solar power applications." *International journal of thermal sciences* 69 (2013): 37-42. https://doi.org/10.1016/j.ijthermalsci.2013.02.003
- [17] Seo, Joohyun, and Donghyun Shin. "Enhancement of specific heat of ternary nitrate (LiNO3-NaNO3-KNO3) salt by doping with SiO2 nanoparticles for solar thermal energy storage." *Micro & Nano Letters* 9, no. 11 (2014): 817-820. https://doi.org/10.1049/mnl.2014.0407
- [18] Liu, Shi, Di Wu, Jing Liu, Yue Nian, and Pengguang Qiu. "Development of a novel molten-salt filled with nanoparticles for concentration solar plants." In 2nd IET Renewable Power Generation Conference (RPG 2013), pp. 1-4. IET, 2013. https://doi.org/10.1049/cp.2013.1884
- [19] Chieruzzi, Manila, Gian F. Cerritelli, Adio Miliozzi, and José M. Kenny. "Effect of nanoparticles on heat capacity of nanofluids based on molten salts as PCM for thermal energy storage." *Nanoscale research letters* 8, no. 1 (2013): 448.
 - https://doi.org/10.1186/1556-276X-8-448
- [20] Lin, Ziyin, Andrew Mcnamara, Yan Liu, Kyoung-sik Moon, and Ching-Ping Wong. "Exfoliated hexagonal boron nitride-based polymer nanocomposite with enhanced thermal conductivity for electronic encapsulation." Composites Science and Technology 90 (2014): 123-128. https://doi.org/10.1016/j.compscitech.2013.10.018
- [21] Song, Wei-Li, Ping Wang, Li Cao, Ankoma Anderson, Mohammed J. Meziani, Andrew J. Farr, and Ya-Ping Sun. "Polymer/boron nitride nanocomposite materials for superior thermal transport performance." *Angewandte Chemie International Edition* 51, no. 26 (2012): 6498-6501. https://doi.org/10.1002/anie.201201689
- [22] Fang, Xin, Li-Wu Fan, Qing Ding, Xiao-Li Yao, Yu-Yue Wu, Jian-Feng Hou, Xiao Wang, Zi-Tao Yu, Guan-Hua Cheng, and Ya-Cai Hu. "Thermal energy storage performance of paraffin-based composite phase change materials filled with hexagonal boron nitride nanosheets." *Energy conversion and management* 80 (2014): 103-109. https://doi.org/10.1016/j.enconman.2014.01.016



- [23] Su, Di, Yuting Jia, Guruprasad Alva, Fang Tang, and Guiyin Fang. "Preparation and thermal properties of noctadecane/stearic acid eutectic mixtures with hexagonal boron nitride as phase change materials for thermal energy storage." *Energy and Buildings* 131 (2016): 35-41. https://doi.org/10.1016/j.enbuild.2016.09.022
- [24] "Hex-Boron Nitride (hBN) Powder," Lower Friction, 2008. https://www.lowerfriction.com/product-page.php?categoryID=2.
- [25] Huang, Yi, Xiaomin Cheng, Yuanyuan Li, Guoming Yu, Kai Xu, and Ge Li. "Effect of in-situ synthesized nano-MgO on thermal properties of NaNO3-KNO3." *Solar Energy* 160 (2018): 208-215. https://doi.org/10.1016/j.solener.2017.11.077
- [26] Muñoz-Sánchez, Belén, Javier Nieto-Maestre, Iñigo Iparraguirre-Torres, Ana García-Romero, and Jose M. Sala-Lizarraga. "Molten salt-based nanofluids as efficient heat transfer and storage materials at high temperatures. An overview of the literature." *Renewable and Sustainable Energy Reviews* 82 (2018): 3924-3945. https://doi.org/10.1016/j.rser.2017.10.080
- [27] Shin, D., H. Tiznobaik, and D. Banerjee. "Specific heat mechanism of molten salt nanofluids." *Applied Physics Letters* 104, no. 12 (2014): 121914. https://doi.org/10.1063/1.4868254