

# Length-Weight Relationship of Six Fish Species from Sepang Besar River Estuary, Malaysia

N. A. Ya<sup>\*,1</sup>, H. R. Singh<sup>2,a</sup>, A. Samat<sup>3,b</sup>, H. N. Mohd Rashid<sup>1</sup>, N. H. Ramli<sup>1</sup>, N. Makhtar<sup>1</sup>, and N. Dzakaria<sup>1</sup>

<sup>1</sup>Faculty of Applied Sciences Universiti Teknologi Mara, 72000 Negeri Sembilan, Malaysia.
<sup>2</sup>Faculty of Applied Sciences, Universiti Teknologi MARA, 40450 Shah Alam, Selangor, Malaysia.

<sup>3</sup>Faculty Science and Technology Universiti Kebangsaan Malaysia Bangi, Selangor Malaysia. \*asyikin.ya@gmail.com, \*harinder@salam.uitm.edu.my, \*nature5283@gmail.com

Abstract - Length-weight relationship (LWR) of six fish species from the Sepang Besar River estuary, Peninsular Malaysia were analyzes. A total of 594 individuals belonging to six species namely Arius sagor, Photopectoralis bindus, Plotosus lineatus, Toxotes chatareus, Toxotes jaculatrix, and Thryssa dussumieri collected from April 2014 to February 2015 were measured and weighed. Among them, four species showed positive allometric growth and the other two species showed negative allometric growth. The exponent b value of LWR ranged between 2.94 (Toxotes chatareus) and 3.50 (Photopectoralis bindus). This outcome of the present study has contributed to the knowledge of basic information on the length-weight relationship of six most abundant species in Sepang Besar River estuary which is important for future ecological studies and assist in fishery management. **Copyright** © 2015 Penerbit Akademia Baru - All rights reserved.

Keywords: Length-Weight Relationship, Estuarine Fish, Mangrove, Malaysia

#### **1.0 INTRODUCTION**

Mangroves can be defined by its flora and fauna inhabiting the intertidal zone within the tropics and the sub tropics [1]. Usually mangroves can be found at estuary area which it requires salinity environment to live. Mangroves in Peninsular Malaysia are found mainly on the sheltered west coast that borders the Straits of Melaka largely in the states of Kedah, Perak, Selangor and Johor with an estimated area amounting to 107,802 hectares (ha) in 2006 which Perak has the largest mangrove reserves, followed by Johor and Selangor [2].

Fish is an important source of protein and plays and important role in aquatic ecosystem. According to [3], the demand in fishes and fishery resources keep on increasing from year to year. There are various types of fish habitat which consist of ocean, estuaries, rivers and lakes. Estuaries are known as one of the popular breeding and nursery grounds for wide variety of fishes [27]. Many of them are migratory species which use this habitat in their early stage of life cycle. Some of them are permanent residents, which complete their whole life cycle in this ecosystem [4].



Fish species richness in Malaysia amounts to 2243 taxa that includes 413 freshwater species, 1636 marine species, 116 species that migrate from marine to freshwater and vice versa, and 78 species that can adapt to brackish water and freshwater environments [5]. Fishes are effective biological indicators of environmental quality and anthropogenic stress in aquatic ecosystems and are sensitive to water quality changes. Fish is sensitive to water chemistry changes due to different anthropogenic activities from their catchment [6].

Size is generally more biologically relevant than age in fish, mainly because several ecological and physiological factors are more size-dependent than age-dependent. Consequently, direct weight measurements can be time-consuming in the field, therefore length-weight relationships have been used frequently to estimate weight from length [7]. The length-weight relationship determination is commonly be the first step in the study of fish stock assessments and population dynamics [8], which describes the functional regime in weight distribution per unit size of sub-population [9].

According to [25], information of length-weight relationships (LWR) is still scarce for most tropical and sub-tropical fish species. That is including those from Malaysian estuarine ecosystem except several reports such as by Simon and Mazlan [11] and Mansor *et al.*, [10]. In addition, there is study done by Ya *et al.*, [12] related to fish distribution in the Sepang Besar River estuary.

This research attempted to provide baseline information for the growth of most abundant fish species found in Sepang Besar River estuary. The estimated Length-Weight Relationship in this study could provide valuable information for future research in order to make comparison between years and locations. Besides, it could provide information about the well-being of fish species inhabiting the Sepang Besar River estuary.

## 2.0 METHODOLOGY

#### 2.1 Study Area

This study was done in Sepang Besar River mangroves area (Figure 1), in Selangor. Sepang Besar River estuary was situated next to a popular recreational beaches; the Bagan Lalang beach. It lies between latitude 2°35'30" N and 101°43'1" E longitude seawards, facing the Straits of Malacca. All coordinates for the sampling locations were recorded by global positioning system (GPS) as shown in Table 1. Sepang Besar estuary runs from Sepang town through Sungai Pelek town before reaching the Straits of Malacca. There are fisherman villages, aquaculture sites, charcoal power plants, and development area found within the 5 km radius of the confluence of the river [12]. It has diverse ecosystem and also rich with natural resources. There are very few plant species found in this forest area of which *Rhizophora mucronata*, *Rhizophora apiculata*, *Avicennia alba*, *Sonneratia alba*, *Bruguiera gymnorrhiz*, *Ceriops tagal* and Xylocarpus granatum are most common. Between all of these species *Rhizophora mucronata* has wide distribution and the highest density with 350 trees per ha [26].

#### **2.2 Sampling Procedures**

Fish samples were collected from Sepang Besar estuary in April to June 2014 using gill nets and long lines. The nets were about 92 m long and 2.6 m deep with various mesh sizes (3.17, 5.72, 6.35, 7.00, 7.62 and 11.43 cm). The nets were set perpendicular in the rivers at nine



stations and left for 5 to 6 hours. For sample measurement, the total length (cm) of each individual fish was taken from tip of snout to longest ray of the caudal fin. The total length were measured in centimeters using a measuring board. Then, body weight (g) was measured to the nearest gram using Adam LBK electronic weighing balance [13].

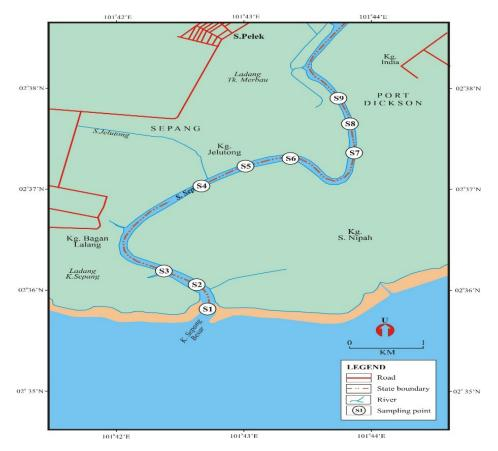


Figure 1: Sepang Besar estuary located at Selangor estate showing sampling locations

STATION	LATITUDE	LONGITUDE	
<b>S1</b>	2°35'49.01"N	101°42'49.00"E	
<b>S2</b>	2°36'01.00"N	101°42'39.00"E	
<b>S</b> 3	2°36'09.07"N	101°42'22.00"E	
<b>S4</b>	2°36'59.06"N	101°42'49.04"E	
<b>S5</b>	2°37'09.79"N	101°43'09.09"E	
<b>S6</b>	2°37'14.00"N	101°43'25.89"E	
<b>S7</b>	2°37'15.00"N	101°43'49.00"E	
<b>S8</b>	2°37'31.43"N	101°43'47.44"E	
<b>S9</b>	2°37'53.11"N	101°43'43.00"E	

**Table 1**: Sampling Coordinates along Sepang Besar River estuary



### 2.3 Data analysis

Length-weight relationships were determined for each fish species by using the  $W = aL^b$  equation [14] where W is the weight (g), L is the total length (cm), a is the intercept and b is the exponent which show growth slope.

The statistical significance level of  $\mathbb{R}^2$  of the parameters *a* and *b* were estimated from a squares linear regression that estimated on the natural logarithms as log W= log a + b log L [15]. Additional, the coefficient of determination ( $\mathbb{R}^2$ ) was used as an indicator of the quality of the linear regression [16]. Then, t-test for the paired samples between total length and weight was conduct with minimum significant level for the relevant test was set at p < 0.05 [17].

## 3.0 RESULTS AND DISCUSSION

51 fish species were measured and weighed in this study. However, only 6 species were chosen for further examination based on their greater abundance (over 30 individuals per species) than other species recorded. A total of six fish species namely *Arius sagor*, *Photopectoralis bindus*, *Plotosus lineatus*, *Toxotes chatareus*, *Toxotes jaculatrix*, and *Thryssa dussumieri* were sampled in this study. Percentage of individuals important fish species between the six species are shown in Fig. 2. *Toxotes jaculatrix* was the most abundant species among them. This species is easier to be caught in group due to their eating behavior which swim near the water surface to get their food by spit the water droplet to the insects [18]. While *Arius sagor* and *Photopectoralis bindus* were listed as the lowest percentage (5%) among the species caught, respectively.

Length-weight relationship of 594 specimens of fish belonging to the six species were presented in Table 2. While the statistical description obtained are given in Table 3. The coefficient of determination ( $R^2$ ) of the length-weight relationship ranged from 0.86 for *Toxotes jaculatrix* to 0.97 for *Arius sagor* and  $R^2$  values were higher than 0.9 except for 2 species which are *Plotosus lineatus* ( $R^2$ = 0.87) and *Toxotes jaculatrix* ( $R^2$ =0.86). High coefficient of determination ( $R^2$ ) proved a strong relationship between the length and weight in this species [19]. Linear regression were significant for all species (p<0.05).

The b values range from a minimum of 2.76 for *Plotosus lineatus* to a maximum of 3.5 for *Photopectoralis bindus*. In Fig 3, two fish species which are *Plotosus lineatus* and *Toxotes chatareus* had negative allometric growth of (b<3). While *Arius sagor*, *Photopectoralis bindus*, *Toxotes jaculatrix*, and *Thryssa dussumieri* had positive allometric growth with b>3. According to Pervin and Mortuza [20], b values may range from 2.5 to 4.0 suggesting that the result of this study was valid. The b value represent the body form of a fish, which related to the weight which can affected by sex, age, temperature, fishing time and spawning condition [21]. The fish getting slender with increase length when b value less than 3 and fish becomes plump as they increase in length when b value shows higher than 3 [22].

There were many factors affecting the value of b throughout the fish life. Several important factors such as gonad development and the availability of food in their natural habitat at a particular time can greatly affect this growth parameter. The condition of fish also can be determine by polluted and non-polluted environment as well as lotic and lentic environment. For example, fish tend to be heavier in the lotic and lighter in the lentic environment [23]. This



variability of value b occurred might also cause by seasonal fluctuations that reflected in the change of weight over the course of a year or by variability in sampling sites condition [24].

**Table 2**: Length-weight relationships for the six fish species caught from the Sepang Besar River estuary.

Species	n	а	b	R <sup>2</sup>	Growth type	$W = aL^b$
Arius sagor	32	0.0033	3.29	0.97	PA	$W = 0.0033 L^{3.29}$
Photopectoralis bindus	32	0.0041	3.50	0.91	PA	$W = 0.0041 L^{3.50}$
Plotosus lineatus	34	0.0121	2.76	0.87	NA	$W = 0.0121 L^{2.76}$
Toxotes chatareus	178	0.0202	2.94	0.90	NA	$W = 0.0202 L^{2.94}$
Toxotes jaculatrix	278	0.0126	3.11	0.86	PA	$W = 0.0126 L^{3.11}$
Thryssa dussumieri	40	0.0055	3.10	0.94	PA	$W = 0.0055 L^{3.10}$

NA= Negative Allometric (b<3), IS= Isometric (b=3), PA= Positive Allometric (b >3)

**Table 3:** Statistical description obtained for six fish species sampled at the Sepang Besar River estuary.

Species	Lengt	h (cm)	Weight (g)		
	min-max	mean ± sd	min-max	mean ± sd	
Arius sagor	21.3-43.00	$33.88 \pm 5.76$	80.00-782.00	399.30±198.20	
Photopectoralis bindus	7.70-13.00	$9.75 \pm 1.00$	4.00-36.00	12.56±5.31	
Plotosus lineatus	17.20-23.00	19.97±1.36	34.00-76.00	48.06±10.50	
Toxotes chatareus	10.50-21.00	16.28±1.31	20.00-170.00	74.61±19.66	
Toxotes jaculatrix	13.80-22.50	16.53±1.26	44.00-272.00	79.40±22.91	
Thryssa dussumieri	10.50-22.00	15.01±2.75	6.00-72.00	27.35±15.78	

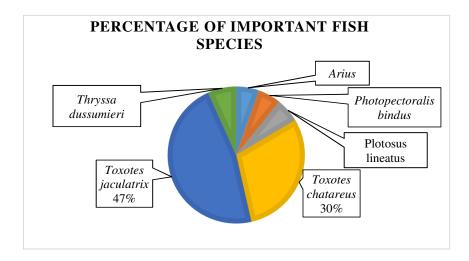


Figure 2: Percentage of important fish species found in Sepang Besar River estuary

Based on this the length-weight analysis performed, the sampled fishes in Sepang Besar estuary were in good condition except *Toxotes chatareus* and *Plotosus lineatus* showed that negative allometric growth. The present data could not clarify which factors among those described above could have led to these observations because lack of other reproductive related knowledge of those species. In future we need to observe their maturity and gonadal



developement. In short, the differences in Length-Weight Relationships of all species in this study could be due to the factors mention earlier or a combination of factors which require further investigation.

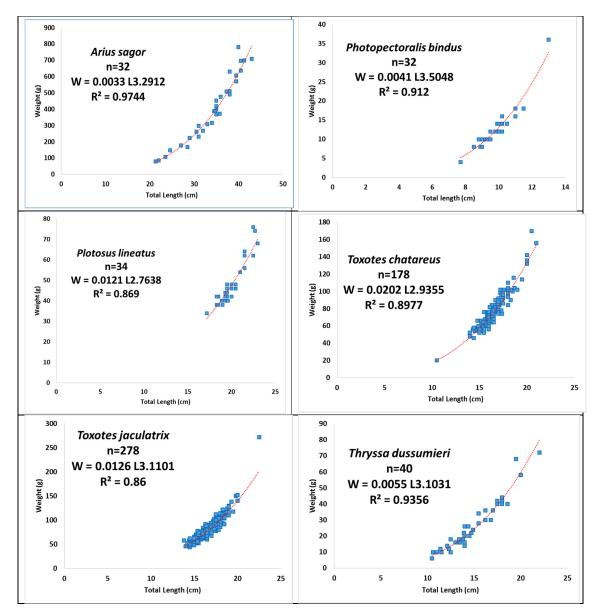


Figure 3: Length-weight relationship of the six fish species from the Sepang Besar River estuary

#### 4.0 CONCLUSION

Length-Weight Relationships of fish population have not previously been recorded from Sepang Besar River estuary. Four species exhibited positive allometric growth while other two species were negative allometric growth. The b value of *Photopectoralis bindus* was the highest



which indicating the Sepang Besar river estuary is provide a favorable environment and suitable habitat for the growth of this species. However further study on the fish condition in relation to the physicochemical parameters and gonadal development in the area should be done to provide better understanding on the healthiness of the ecosystem and management of the fishery resources.

#### ACKNOWLEDGMENTS

Authors like to thank to the Universiti Teknologi Mara (UiTM) for providing the laboratory facilities to carry out this research. This study would not have been possible without the support, cooperation and active involvement of all the staff. Special thanks to Research Management Institute (RMI) UiTM for the financial support through Research Acculturation Grant Scheme (RAGS) 600-RMI/RAGS 5/3 (24/2013).

#### REFERENCES

- [1] I. Nagelkerken, S.J.M. Blaber, S. Bouillon, P. Green, M. Haywood, L.G. Kirton, P.J. Somerfield, The habitat function of mangroves for terrestrial and marine fauna: A review. Aquatic Botany 89 (2008) 155–185.
- [2] J. Kamaruzaman, T. Dahlan, Managing Sustainable Mangrove Forests in Peninsular Malaysia. Journal of Sustainable Development 1 (2008) 88-96.
- [3] H. Rohasliney. Status of River Fisheries in Kelantan, Peninsular Malaysia, Malaysia.World academy of Science, Engineering and Technology 41 (2010) 801-805
- [4] P.R. Dando. Reproduction in estuarine fish in: Potts, G.W., Wootton, R.J. (eds.) Fish reproduction strategies and tactics, Academic Press, London (1984) pp. 155-170.
- [5] M.A. Ambak, M.I. Mansor, M.Z. Zakaria, A.G. Mazlan, Fishes of Malaysia. Second Edition. Penerbit UMT (2012).
- [6] C. Vijaylaxmi, M. Rajshekhar, K. Vijaykumar, Freshwater Fishes Distribution and Diversity Status of Mullameri River, a Minor Tributary of Bheema River of Gulbarga District, Karnataka, International Journal of Systems Biology 2 (2010) 01-09.
- [7] G. Sinovcic, M. Franicevic, B. Zorica, V. Ciles Kec, Length-weight and length-length relationships for 10 pelagic fish species from the Adriatic Sea (Crotia). Journal of Applied Ichthyology 20 (2004) 156–158.
- [8] C.C. Yigin, A. Ismen, Age, growth and reproduction of the common stingray, Dasyatis pastinaca from the North Aegean Sea. Mar. Biol. Res. In: Marine Biology Research. Taylor & Francis: Oslo; Basingstoke 8 (2012) 644-653.
- [9] R.P. King, Length-weight relationship of Nigerian Coastal water fishes. NAGA, ICLARM Quarterly 19 (1996) 53-68.
- [10] M.M. Isa, M.N.A. Basri, M.Z.M. Zawawi, K. Yahya, S.A.M. Nor, Length-weight relationships of some important estuarine fish species from Merbok Estuary, Kedah. Journal of Natural Sciences Research 2 (2012) 8-17.



- [11] K.D. Simon, A.G. Mazlan, Length-Weight and Length-Length Relationships of Archer and Puffer Fish Species. The Open Fish Science Journal 1 (2008) 19-22.
- [12] N.A. Ya, H.R. Singh, N.H. Ramli, N. Makhtar, H.N.M. Rashid, N. Dzakaria, A. Samat, Fish diversity in Sepang Besar estuary–a preliminary analysis. International Journal of Advances in Agricultural and Environmental Engineering 1 (2014) 229-233.
- [13] N.A.M Rosli, M.I. Mansor, Length-weight and Length-length Relationship of Longsnouted Catfish, Plicofollis argyropleuron (Valenciennes, 1840) in the Northern Part of Peninsular Malaysia. Tropical Life Sciences Research 23 (2012) 59–65.
- [14] P. Sparre, S. Venema, 1992. Introduction to tropical fish stock assessment. Part 1 -Manual. FAO Fish. Tech. Pap. 306/1 Rev. 1. FAO Rome.
- [15] M.N. Santos, M.B. Gaspar, P. Vasconcelos, C.C. Monteiro, Weight-length relationships for 50 selected fish species of the Algarve coast (Southern Portugal). Fisheries Research, 59 (2002) 289-295.
- [16] M.M. Rahman, A. Hafzath, Condition, Length-Weight Relationship, Sex Ratio and Gonadosomatic Index of Indian Mackerel (Rastrelliger kanagurta) Captured from Kuantan Coastal Water. Journal of Biological Sciences 12 (2012) 426-432.
- [17] A. Samat, M.N. Shukor, A.G. Mazlan, A. Arshad, M.Y. Fatimah. Length-weight Relationship and Condition Factor of Pterygoplichthys pardalis (Pisces: Loricariidae) in Malaysia Peninsula. Research Journal of Fisheries and Hydrobiology 3 (2008) 48-53.
- [18] M. McGrouther, Archerfishes Sevenspot Archerfish, Toxotes chatareus Article. Australian museum Nature Culture Discover. (2013) Accessed on 26/12/14 [http://australianmuseum.net.au/Sevenspot-Archerfish-Toxotes-chatareus]
- [19] S. Ahemad, I. Irman. Information collection for sustainable fisheries in the South China Sea. Country progress report III for Sabah, East Malaysia. 4th Technical Consultation Meeting on Information Collection for Sustainable Pelagic Fisheries in the South China Sea. Jakarta, Indonesia, November. Kuala Terengganu: Southeast Asian Fisheries Development Centre (SEAFDEC) and Marine Fishery Resources Development and Management Department (MFRDMD) (2005).
- [20] M.R. Pervin, M.G. Mortuza, Notes on length-weight relationship and condition factor of freshwater fish, Labeo boga (Hamilton) (Cypriniformes: Cyprinidae). University Journal of Zoology, Rajshahi University 27 (2008) 97–98.
- [21] R.P. King, M. Udo, Dynamics the Length-weight relationship parameters of the mudskipper, Periophthalmus babarus (Gobidae), in Imo River Estuary, Nigeria. Hagolander Meers 52 (1998) 179-186.
- [22] M. Jobling, Environmental factors and rates of development and growth. In P J B Hart and J D Reynolds (Eds.). Handbook of fish biology and fisheries, vol. 1. Oxford, UK: Blackwell Publishing (2002) 107–109.
- [23] M.I. Mansor, M.R. Che Salmah, R. Rosalina, M.S. Shahrul Anuar, M. S. Amir Shah Ruddin, Length-weight relationships of freshwater fish species in Kerian River Basin and Pedu Lake. Research Journal of Fisheries and Hydrobiology 5 (2010) 1–8.



- [24] P. Safran, Theoretical analysis of the weight-length relationship in fish juveniles, Marine Biology 112 (1992) 545-551.
- [25] M.Y. Hossain, J. Ohtomi, Z.F. Ahmed, A.H.M. Ibrahim, S. Jasmine, Length-weight and morphometric relationships of the tank goby Glossogobius giuris (Hamilton, 1822) (Perciformes: Gobiidae) in the Ganges of the northwestern Bangladesh. Asian Fisheries Science 22 (2009) 961-969.
- [26] O. Saberi, Forest profile and tree morphology of a mangrove forest in Sepang, Selangor, Malaysia in T. Whilfin, F. H. Ibrahim, L. Soerianegara, G. L. Enriquez, & I. Umboh (Eds), Taxonomy of Tropical Trees for Genetic Diversity Studies. Biotrop Special Publication No. 51. Bogor, Indonesia, (1993) 43-51.
- [27] R.M. McDowall, The role of estuaries in the life cycles of fishes in New Zealand. Proceedings of the New Zealand Ecological Society 23 (1976) 27-32.