

Journal of Advanced Research in Experimental Fluid Mechanics and Heat Transfer



Journal homepage: http://www.akademiabaru.com/submit/index.php/arefmht ISSN: 2756-8202

Adjusting Fuel Injection Timing of Fishing Vessel's Diesel Engines When using Diesel-Vegetable Oil Blends to Increase Power and Reduce Soot Emissions

Mai Duc Nghia^{1,*}

¹ Faculty of Mechanical Engineering, Air Force Officer's College, Nha Trang, 650000, Vietnam

ARTICLE INFO	ABSTRACT
Article history: Received 20 February 2025 Received in revised form 1 April 2025 Accepted 22 April 2025 Available online 30 June 2025	Biofuels used for diesel engines can be biodiesel or vegetable oil. Vegetable oil can be mixed directly into traditional diesel fuel as engine fuel to reduce toxic exhaust emissions into the environment and limit dependence on non-renewable petroleum fuels. However, vegetable oil's physical and chemical properties are different from traditional diesel fuel, so when used for engines, the engine fuel system needs to be adjusted to increase power and reduce exhaust emissions, especially soot. This study used the experimental method on the Yanmar 4CHE diesel engine, and the fuel applied to the engine was a mixture of 15% coconut oil and 85% diesel oil (B15). The results showed that when B15 fuel injection timing is adjusted to increase by about 1-2 degrees of crankshaft angle before the top dead center (19-20° bTDC) compared to traditional
<i>Keywords:</i> Diesel engine; injection timing; vegetable oil; power; soot	diesel oil (DO) injection timing (18° bTDC), soot emissions are low (decrease 4.57- 6.14%), power is high (increase 2.05-2.69%), and specific fuel consumption is reduced 5.14-6.25% compared to when not adjusted.

1. Introduction

To reduce exhaust pollution (mainly soot) from diesel engines of fishing vessels when switching to biofuel (diesel mixed with vegetable oil), to contribute to sustainable environmental protection, and effectively utilize renewable vegetable oil (coconut oil). The study will analyze the advantages of biofuel (vegetable oil) compared to traditional diesel fuel and engine adjustment solutions when using biofuel, including adjusting the fuel injection timing of diesel engines to improve the combustion of biofuels.

Nowadays, all countries worldwide must develop their economy and society, leading to growth in the industry, transportation, maritime, marine exploitation, etc., and stations using diesel engines to provide electric energy for production and human life. Therefore, the demand for petroleum fuels increases, and combustion products create many toxic substances that pollute the environment, directly affecting human health and the ecosystem. Before this situation, multiple solutions have

* Corresponding author.

https://doi.org/10.37934/arefmht.20.1.118

E-mail address: nghiamaiduc@gmail.com (Mai Duc Nghia)

been used to reduce pollution emissions, including reducing the emission of toxic substances in the exhaust of internal combustion engines to protect the environment [1-4].

Among the alternative energy sources to petroleum, such as solar, wind energy, and other types of energy, biofuels for internal combustion engines are receiving special attention due to their suitable characteristics and feasibility in finding raw materials [5-7]. According to the International Energy Agency (IEA), the world's energy development trend by 2050 will use 23% diesel oil (DO) and 27% biofuel; the rest is other types of fuels in the total fuel supply for internal combustion engines [8]. Biofuel can be biodiesel, pure vegetable oil, or waste cooking oil. Biodiesel fuel is productive from vegetable and animal oils and fats. Both biodiesel and vegetable oil can be utilized directly or blended with diesel fuel at specific ratios for engine use [9-11].

For vegetable oil, the chemical composition includes 95% triglycerides and 5% free fatty acids. Vegetable oil contains the elements hydrogen, carbon, and oxygen. Compared to diesel oil, vegetable oil contains 10-12% less carbon and 5-13% less hydrogen, and the amount of oxygen in vegetable oil is very high by 9-11% oxygen, so vegetable oil is a fuel that contains much oxygen. Therefore, vegetable oil can burn clean with a low excess air coefficient [11-13]. The solutions for processing vegetable oil as fuel for internal combustion engines mainly reduce viscosity and increase the cetane number of vegetable oil. Currently, the commonly used methods are heating vegetable oil, diluting vegetable oil, cracking, emulsifying vegetable oil, and esterification methods [13-15].

According to previous studies, biofuel used for diesel engines can be biodiesel or pure vegetable oil mixed with diesel at a suitable ratio [16]. Therefore, using vegetable oil (coconut oil) as fuel for diesel engines is necessary, and vegetable oil must be processed so that its properties are similar to diesel fuel. The difference between vegetable oil and diesel oil is viscosity. The high viscosity causes the fuel system to operate abnormally, causing poorer injection and combustion quality [16,17]. Due to poorer injection and combustion quality, engine performance decreased when using vegetable oil [17]. For the above reasons, vegetable oils must decrease viscosity before being utilized as fuel. That means mixing vegetable oil with diesel fuel in the appropriate ratio and heating the mixture. This process lowers the viscosity, resulting in diesel-vegetable oil blends that can be applied as fuel for diesel engines [18,19].

Based on the diesel engine working cycle and some measures to optimize the engine combustion process, as shown in Table 1 [20,21], no measure works well for all requirements to apply biofuel to diesel engines effectively. Increasing the injection timing will increase the combustion delay time, leading to increased NO_x due to high combustion temperature. However, it will reduce soot because high temperatures will increase soot oxidation.

Measures	NOx	HC/CO	Soot	Specific fuel consumption	Noise
Adjust the fuel injection timing	-	+	+	+	-
Exhaust gas recirculation (EGR)	-	+	+	+	-
Exhaust gas recirculation with cooling	-	+	-	-	0
Supercharging	+	-	-	-	0
Intercooling	-	+	-	-	0
Pilot injection	0	-	+	0	-
Post injection	-	0	-	+	0
Adjust the fuel injection pressure	+	-	-	-	0
Reduce the compression ratio	-	+	-	0	+

Table 1

Measures to optimize the diesel engine combustion process

Note: Decrease (-), increase (+), not change (0)

When switching to a blend of diesel and vegetable oil (coconut oil), the fuel injection system needs to be adjusted appropriately, including injection timing, to increase power and reduce emissions for diesel engines. These parameters affect the spray structure, the formation of the combustion mixture, and fuel combustion, affecting the engine's economic and environmental targets [21].

Bari *et al.*, [22] used waste cooking oil (WCO) for diesel engine-running generators. When changing the injection timing of WCO fuel compared to DO fuel at 15° bTDC (before the top dead center) up to 19° bTDC. As a result, increasing the injection timing of WCO fuel to 4 degrees of crankshaft angle (4° CA) improved economic and environmental targets compared to diesel fuel. Pachiannan *et al.*, [23] used n-pentanol-diesel blends as fuel for engines. Experimental studies varied the injection timing of n-pentanol-diesel blends from 35 to 55° bTDC. The results showed that changing the injection timing improved thermal efficiency, reduced fuel consumption, and reduced CO, HC, and NO_x emissions. Adding hydrogen to n-pentanol-diesel blends improved engine combustion, resulting in lower fuel consumption and reduced soot, HC, and CO compared to diesel fuel. Hartmann *et al.*, [24] used a converter to use sunflower oil for diesel engines.

The experiment studies the Yanmar YT22 diesel engine, 4-stroke, 1-cylinder at no-load characteristics with a speed of 1,300 - 2,100 rpm, an injection pressure of 200 bar, and an injection timing of 18⁰ bTDC. The results showed that when the engine used a mixture at a mixing ratio of 50% sunflower oil and 50% diesel, the power decreased by more than 10%. When used with 100% sunflower oil, the engine power decreased by more than 20% compared to diesel. Siddalingappa *et al.*, [25] studied the use of Karanja - diesel oil blends at the ratios K10 (10% Karanja and 90% diesel oil), K15 (15% Karanja and 85% diesel oil), and K20 (20% Karanja and 80% diesel oil) on a 1-cylinder diesel engine. As a result, the K15 ratio is most suitable. However, the injection timing needed to be increased to 5^o CA for the thermal efficiency to grow and be equivalent to when the engine used DO fuel. Veeraraghavan *et al.*, [26] the study applied mixed fuel containing biodiesel (40%), n-Heptane (10%), and diesel (50%) to the engine, changing different fuel injection timing (19^o, 21^o, and 23^o bTDC) and injection pressure (170, 210, and 240 bar).

The results showed that injection timing at 23^o bTDC and injection pressure at 240 bar gave the highest efficiency; however, at 19^o bTDC, injection pressure at 240 bar reduced hydrocarbon emissions the most. The results also showed that each type of fuel applied to the engine requires reasonable injection system adjustment. Shaikh *et al.*, [27] used biodiesel for Common Rail Direct injection (CRDi), an experimental study with three operating parameters at various values as injection timing (IT), injection pressure (IP), and exhaust gas recirculation (EGR). The results showed that the CRDi engine gave the best efficiency at IT of 9^o bTDC, IP of 855 bar, and EGR of 20% when using biodiesel. Agarwal and Atul [28] conducted tests on a diesel generator engine at a constant speed of 1,500 rpm to evaluate the performance and emissions of Karanja oil blended with diesel oil without adjusting the fuel injection system and ran the test for many hours. The results showed that the mixture at a less than 20% ratio could be suitable as a fuel. However, the low thermal efficiency was the reason for the need to adjust the fuel injection system for the engine.

Winangun *et al.*, [29] applied palm oil-derived biodiesel to a single-cylinder direct injection diesel engine, adding hydrogen to the biodiesel fuel. The results showed that the advantage of hydrogen addition was reduced soot emissions but increased NO emissions. However, the engine performance improved, and other exhaust pollutants were reduced. Gad and Ahmed [30] used biodiesel (B20) at a ratio of 20% biodiesel combined with nano additives as a fuel mixture for diesel engines. The results showed that the HC content was reduced by up to 36%. The engine operated stably. Some previous studies have confirmed that injection timing directly affects the formation of combustion mixtures and combustion processes, leading to changes in engine power and exhaust emissions [31-33].

Therefore, changing the injection timing of the diesel-vegetable oil blend will directly affect the spray structure and the emissions and power of the diesel engine.

Using vegetable oil as fuel for diesel engines will reduce soot emissions because vegetable oil contains a lot of oxygen and little sulfur. However, its high viscosity and density affect the formation of the combustible mixture, making the combustion process of lower quality than that of traditional diesel fuel [31-33]. In particular, no work provides complete information on the mixing ratio, viscosity reduction method, and optimal adjustment method of the fuel injection system for diesel engines to ensure the best combustion process when using coconut oil directly mixed with diesel oil as fuel for the diesel engine of fishing vessels. Therefore, the objective of the study is to use pure coconut oil, without synthesizing it into biodiesel, without using additives; coconut oil is mixed directly with diesel fuel, combined with heating to reduce the viscosity of the mixture and adjusting the fuel injection timing to create a combustion mixture formation process equivalent to the combustion mixture formation process of diesel fuel, to reduce toxic exhaust emissions and increase engine power. The study was conducted using experimental methods on a diesel engine used as the main engine of a fishing vessel.

2. Methodology

2.1 Materials

Use diesel oil fuel (DO) and a mixture of diesel oil blended with coconut oil, with a ratio of 15% coconut and 85% diesel oil (B15). However, the viscosity of coconut oil is too great, so the mixture was heated up to 80^oC to reduce viscosity. The fuel properties were experimented with at QUATEST 3 of Vietnam (Table 2). This study uses the fishing vessel's main engine, a Yanmar 4CHE diesel. The engine specifications are in Table 3.

Table 2						
Properties of B15 fuel and DO						
Properties	DO fuel	B15 fuel	Test method			
Cetane number (CN)	50	52	TCVN 7630 (ASTM D613)			
Density (g/cm ³)	0.8360	0.8420	TCVN 6594 (ASTM D4052)			
Calorific value (Kcal/kg)	10,478	10,650	TCVN 7868 (EN 14103)			
Viscosity (mm ² /s)	3.25 at 40 ⁰ C	3.65 at 80 ⁰ C	TCVN 3171 (ASTM D445)			
Flashpoint (⁰ C)	Min 60	75	TCVN 2693 (ASTM D93)			

Table 3

The specifications of the Yanmar 4CHE diesel engine

Specifications	Unit	Value
Туре	-	4CHE
Combustion chamber type	-	Unified combustion chamber (ω)
Number of cylinders	-	4
Cylinder diameter x piston stroke	mm (in)	105×125 (4.13×4.92)
Cylinder capacity	L (cu.in)	4.330 (264.21)
Power	HP/rpm	70/2300
Compression ratio	-	16.4:1
Order of explosion	-	1-2-4-3
Fuel system	Injection timing (⁰ bTDC)	18
	Injection pressure (kg/cm ²)	210

2.2 Research Methods

This study uses an experimental method: The experimental study on the Yanmar 4CHE diesel engine uses a diesel-coconut oil (B15) blend. Adjusts the injection timing to evaluate the effect of the B15 mixture injection timing on the engine's working characteristics compared to when it uses DO fuel, including power, specific fuel consumption, NO_x, and soot emissions. The measured values from the experiment will establish mathematical functions describing the rule for adjusting the injection timing of diesel-coconut oil blends to reduce emissions and increase power. This research method is consistent with the theoretical analysis. It combines biofuel with high oxygen content, low Carbon/Hydrogen (C/H) ratio, and low sulfur content with an optimized injection process setup (injection timing adjustment) to bring high efficiency and emission reduction to diesel engines [31-33].

Measuring equipment and experimental layout: Viscosity measuring cup: Viscosity is an important parameter; it affects the injection process and the formation of the combustible mixture. Therefore, the control of the viscosity of the B15 mixed fuel during the experiment must be consistent with the test value at QUATEST 3 (Table 2). Table 4 and Eq. (1) show the process parameters for measuring and determining viscosity using the Zahn cup according to ASTM D4212 standards.

Table 4					
Viscosity m	neasurement pa	rameters acco	rding to ASTM I	D4212 standard	
Volume	Coefficient	Time flows	Coefficient	Adjustment	Viscosity measuring range
(ml)	К	(s)	С	coefficient	(cSt)
44	1.1	<80	29	0.95 - 1.05 at 25 ⁰ C ± 0.2 ⁰ C	1-60

The formula for calculating viscosity using Zahn cup according to ASTM D4212 standard.

$$V = K(T - C) \tag{1}$$

where V is kinematic viscosity (cSt), T is efflux time (s), K and C is constants.

The measurement process involves using a device to mix DO oil with coconut oil in a ratio of 15% coconut oil and 85% diesel oil. A water heating system keeps the mixture's temperature at 80°C (Figure 1a). Clean the cup before measuring, especially the cup hole. Keep the temperature stable; completely immerse the cup into the fuel mixture sample until the cup is thermally balanced with the mixture temperature. Measure when the cup's upper edge leaves the sample's surface. Stop the meter when there is a flow interruption at the bottom of the cup. Repeat the measurement 3 times. The results of the time for each measurement, the average time of the measurements, and the corresponding viscosity values are presented in Table 5. The measuring cup is shown in Figure 1(b).

The viscosity determined during the experiment is deviation negligible compared to the viscosity tested at QUATEST 3 in Table 2 (0.35%). The viscosity measurement results are reliable, which is one of the bases for discussing the research results. Smoke opacity measuring equipment: Msa-pc-se. Nr 00601 smoke opacity meter (Figure 1(c)) was used to measure soot (smoke opacity) by assessing smoke opacity as a percentage (N%), a deviation of 0.1%. A 0% level is recognized as no smoke (smoke opacity) in the measuring chamber, and a 100% level is dark and all covered (100% opacity). NO_x emission measuring equipment: The measuring equipment is the Testo 350 XL (Figure 1(c)) for CO, HC, and NO_x emissions analysis, which communicates with a computer via an RS 232 connection port and can store measurement data. The measurement limits of the parameters are as follows:

NO: 0 – 3,000 ppm, ± 5 ppm; NO Low: 0-300 ppm, ± 2 ppm; NO₂: 0-500 ppm, ±10 ppm.

Viscosity measurement values of B15 fuel mixture using Zahn cup							
Temperature, 80 ⁰ C, deviation ± 0.5 ⁰	Measure for the first time, T1 (s)	Measure for the second time, T2 (s)	Measure for the third time, T3 (s)	Average measurement time, Ta (s)			
Measurement time (s)	32.35	32.18	32.46	32.33			
Viscosity (cSt)	3.685	3.498	3.806	3.663			



(a)	(b)




Fig. 1. (a) Fuel mixture temperature stabilizer (b) Zahn viscosity measurement cup (c) Soot measurement equipment and NO_x emission measurement equipment

Hydraulic brakes: The Dynomite 13 dual-rotor hydraulic brakes (Figure 3), used to create load for the engine, have a computer connected to the brake to record the measured values, including torque measurement value (flb), power measurement value (Hp), speed measurement value (rpm). The hydraulic brake torque (M_b) is determined [34]:

$$M_b = G_w. C. (T_{in} - T_{out}), \text{ N.m}$$
⁽²⁾

The engine torque (M_e) will be equal to the sum of the torque calculated on the dynamometer and the torque in the hydraulic brake:

$$M_e = M_b + p. l, \text{N.m}$$
(3)

Engine power is determined:

$$N_e = n. M_e / 9550$$
, kW

Calculate specific fuel consumption (SFC):

$$SFC = HFC/N_e$$
, g/(kW.h)

(5)

(4)

In the above formulas G_w is the amount of water required for the brake to work (kg), C is the specific heat of water (J/(kg.K)), T_{in} , T_{out} is the temperature at inlet and exit brake (K), p is dynamometer (N), I is swing arm length (m) n is test engine speed (rpm) and *HFC* is hourly fuel consumption (g/h). Figure 2 shows a diagram of the experimental equipment layout. Figure 3 shows an image of the experimental process.

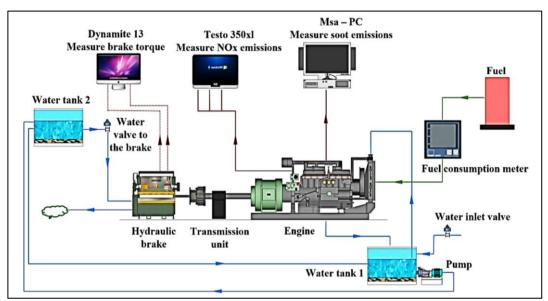


Fig. 2. Diagram of the experimental setup



Fig. 3. Engine and equipment used for the experimental process

Fuel consumption is measured according to hourly fuel consumption (g/h) to calculate the engine's specific fuel consumption (g/(kW.h)). Engine exhaust analyzers were calibrated with standard gas samples before the experiment. Experimental fuel will include DO fuel and B15. In this study, the engine control parameters during the experiment are in Table 6.

Table 6		
Experimental design		
Parameters	Unit	Values
Coolant temperature	(°C)	80
Lubricating oil	(⁰ C)	80
temperature		
The engine load	(%)	80
The engine speed	(rpm)	1,800
Injection pressures	(Kg/cm ²)	210
Injection timing	(^o bTDC)	18; 19; 20; 21; 22

The basis for establishing the rule for adjusting the fuel injection timing: Establish the empirical formula using the least squares method. This means finding the functional relationship between two quantities, x and y (called a regression function), where x represents injection timing, and y represents power, SFC, soot, and NO_x emissions. The correlation between x and y is in Table 7 [35].

Table 7				
Correlation between x and	y in the	empiri	cal regr	ession function
x	X 1	X 2	Xi	Xn
У	y 1	y 2	y i	Уn

From Table 7, establish the empirical formula y = f(x). Find the function f(x), which means finding the approximate function of the function f(x). One of the approximation functions commonly used in experimental problems has the form [35]:

$$y = ax + b \tag{6}$$

$$y = ax^2 + bx + c$$

Table 8

Error: $v_i = (ax^2 + bx + c) - y_i, i = 1, 2, ..., n$

Create a spreadsheet as follows (Table 8):

Meth	Method for calculating the sum of x and y in the empirical regression function with n pairs of data							
n	Xi	Уi	x ² i	x ³ i	x ⁴ i	XiYi	x _i y ² i	
1								
2								
n								
Σ	∑xi	∑yi	∑x² _i	∑x ³ i	∑x ⁴ i	∑x _i y _i	∑x _i y ² i	

To minimize the sum of the squares of the above errors:

$$S = \sum_{i=1}^{n} v_i^2 = \sum_{i=1}^{n} (a \, x_i^2 + b x_i + c - y_i)^2 \to min$$
(8)

(7)

Thus, *a*, *b*, and *c* must satisfy the system of equations:

$$\begin{cases} \frac{\partial S}{\partial a} = 0\\ \frac{\partial S}{\partial b} = 0 \\ \frac{\partial S}{\partial b} = 0 \\ \frac{\partial S}{\partial c} = 0 \end{cases} \begin{cases} \frac{\partial S}{\partial a} = 2\sum_{i=1}^{n} ax_i^2 + bx_i + c - y_i)x_i^2 = 0\\ \frac{\partial S}{\partial b} = 2\sum_{i=1}^{n} ax_i^2 + bx_i + c - y_i)x_i^2 = 0\\ \frac{\partial S}{\partial c} = 2\sum_{i=1}^{n} ax_i^2 + bx_i + c - y_i)x_i^2 = 0 \end{cases}$$
(9)

Simplify the system of Eq. (9) to get the following canonical system of equations:

$$\begin{cases} a \sum_{i=1}^{n} x_{i}^{4} + b \sum_{i=1}^{n} x_{i}^{3} + c \sum_{i=1}^{n} x_{i}^{2} = \sum_{i=1}^{n} x_{i}^{2} y_{i} \\ a \sum_{i=1}^{n} x_{i}^{3} + b \sum_{i=1}^{n} x_{i}^{2} + c \sum_{i=1}^{n} x_{i} = \sum_{i=1}^{n} x_{i} y_{i} \\ a \sum_{i=1}^{n} x_{i}^{2} + b \sum_{i=1}^{n} x_{i} + nc = \sum_{i=1}^{n} y_{i} \end{cases}$$
(10)

The Eq. (10) system determines the regression function for the characteristic curves, including power and SFC, environmental targets soot, and NO_x. The horizontal axis is the injection timing, *n* is the number of adjustment points (pairs of data), and x_i is the adjustment value of each injection timing. The vertical axis *y* has the value y_i corresponding to each adjustment point x_i . Experimental data will be established according to Table 8, and then the solved system of equations of the form Eq. (10) will find the coefficients *a*, *b*, and *c*. Substitute the values *a*, *b*, and *c* into the equations parabola, Eq. (7), to determine the empirical regression function. These functions reflect the engine's working characteristics. Based on that, the appropriate injection timing will be determined.

To evaluate the reliability of the regression functions found from the experimental results, use the coefficient of determination R^2 [35]:

$$R^{2} = \frac{\hat{\beta}_{2}^{2} \sum_{i=1}^{n} x_{i}^{2}}{\sum_{i=1}^{n} y_{i}^{2}} \text{ with } \hat{\beta}_{2} = \frac{\sum_{i=1}^{n} y_{i} x_{i}}{\sum_{i=1}^{n} x_{i}^{2}}$$
(11)

The coefficient R^2 will indicate the reliability variation of y according to the variables x in the regression function.

3. Results

The combustion process is affected by fuel properties such as viscosity, cetane value, flash point, and fuel injection parameters. When fuel is injected into the combustion chamber too early, the temperature and pressure in the combustion chamber are low, causing the ignition delay time to be long, which leads to heat accumulation and intense combustion. When the combustion occurs, a lot of NO_x gas will be emitted, and the engine will be noisy. However, if fuel is injected too late, the fuel combustion time is short, leading to incomplete combustion before entering the engine's exhaust stroke, which increases soot and affects power. B15 fuel has a higher viscosity and oxygen content than traditional DO fuel, so the injection timing is adjusted to give the fuel a suitable ignition delay. This ensures the combustion process occurs at the right time, generating maximum power and optimizing emissions. The measurement results when the engine used B15 fuel at different injection timing are presented in Table 9.

Based on the data from Table 9 and the method of calculating the sum of x and y in the empirical regression function with n pairs of data (Table 8). Table 10 presents the x and y values in the power

regression function corresponding to different injection timing. The regression values of specific fuel consumption, soot emissions, and NO_x are calculated similarly to the power regression function.

Table 9							
Experimental results of engines using diesel-coconut oil blends							
Injection timing (⁰ bTDC)	Value						
	Power (kW)	SFC (g/(kW.h))	Soot (N%)	NO _x (ppm)			
18	29.71	288.03	7	998			
19	30.51	270.02	6.57	1091			
20	30.32	273.22	6.68	1118			
21	29.07	300.22	6.84	1135			
22	28.39	307.00	7.06	1194			

Table 10

x and y values of the power regression function

Pairs of data	Variable <i>x</i> (injection timing)	Corresponding y function value (power)	Results of calculating x _i and y _i					
n	Xi	y _i	<i>x</i> ²	<i>x</i> _i ³	<i>x</i> ⁴	Xi y i	$x_i^2 y_i$	y_i^2
1	18	29.71	324	5832	104976	534.78	9626.04	882.684
2	19	30.51	361	6859	130321	579.69	11014.1	930.86
3	20	30.32	400	8000	160000	606.4	12128	919.302
4	21	29.07	441	9261	194481	610.47	12819.9	845.065
5	22	28.39	484	10648	234256	624.58	13740.8	805.992
Σ	100	148	2010	40600	824034	2955.92	59328.8	4383.9

From the results of Table 10 and Eq. (10), create the following system of canonical equations, Eq. (12):

 $\begin{cases} 824034a + 40600b + 2010c = 59328.8\\ 40600a + 2010b + 100c = 2955.92\\ 2010a + 100b + 5c = 148 \end{cases}$

Solve the system of Eq. (12):

a = -0.285, b = 11.02, c = -75.95.

Substituting the values *a*, *b*, and *c* into Eq. (7), the regression function is as Eq. (13):

$$y = -0.285x^2 + 11.02x - 75.95$$
, with reliability, $R^2 = 0.711$ (13)

Table 11 presents the results of the variance analysis of ANOVA for regression data, Eq. (13). Table 11 shows that the regression function's *P* value is less than 0.05, a power prediction factor affected by injection timing. This means that the power measurement data are reliable [36]. The regression function, Eq. (13), represents the rule for adjusting injection timing and its effect on diesel engine power when using diesel-coconut oil blends (Figure 4).

Figure 4 shows the power variation rule of the engine when using B15 fuel. When the temperature and pressure conditions in the cylinder do not change, the fuel injected into the combustion chamber will have an ignition delay before the mixture combustion and increase in temperature. Chemical kinetic reactions control this delay period; ignition delay times are also related to the design of many types of engines and depend on the temperature in the combustion chamber at the time of fuel

(12)

injection. In addition, the ignition delay time also depends on the density of the mixture of substances participating in the chemical reaction [37]. At the engine's standard injection timing (18^o bTDC), the combustion chamber temperature is high, which is optimal for DO fuel. However, keeping the injection timing at 18^o bTDC when switching to B15 fuel with higher oxygen content and cetane number than DO fuel shortens the ignition delay time. Fuel evaporation had not yet been completed before combustion, leading to decreased power. When the injection timing is too early, the combustion process occurs when the cylinder volume is still significant, leading to low maximum combustion pressure and reduced power. According to the record, the most suitable ignition delay time for the combustion process to occur at the right time leads to increased engine power engine's power, that is, at the injection timing of 19-20^o bTDC.

Table 11

ANOVA analysis results for the power regression function									
Summary output									
Regression stat	Regression statistics								
Multiple R	0.948333								
R square	0.899335								
Adjusted R	0.86578								
square									
Standard error	0.579268								
Observations ANOVA	5								
	df	SS	MS	F	Significance F				
Regression	1	8.993346	8.99334	26.8017	0.013988				
Residual	3	1.006654	0.33555						
Total	4	10							
	Coefficients	Standard	t Stat	P-value	Lower 95%	Upper	Lower	Upper	
		error				95%	95.0%	95.0%	
Intercept	64.18867	8.346375	7.69060	0.00456	37.62678	90.75056	37.6267	90.75056	
Power	-1.47191	0.284314	-5.17704	0.01398	-2.37672	-0.56709	-2.37672	-0.56709	

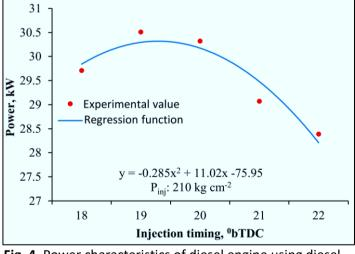


Fig. 4. Power characteristics of diesel engine using dieselcoconut oil blends

Establish a similar to Eq. (13), the regression function as Eq. (14) for specific fuel consumption:

Table 12

 $y = 5.2414x^2 - 24.635x + 303.95$, with reliability, $R^2 = 0.807$ (14)

Table 12 presents the results of the variance analysis of ANOVA for regression data, Eq. (14). Table 12 shows that the regression function's *P* value is less than 0.05. The data for the specific fuel consumption is reliable. The regression function, Eq. (14), represents the rule for adjusting injection timing and its effect on a diesel engine's specific fuel consumption when using a diesel-coconut oil blend (Figure 5). Figure 5 shows that when increasing the injection timing 19-20^o bTDC compared to the standard injection timing when using DO fuel (18^o bTDC), the B15 specific fuel consumption decreases because the power increases (Figure 4). When increasing injection timing exceeds 20^o bTDC, specific fuel consumption increases because the power tends to decrease.

ANOVA analys	is results for s	specific fuel	consumpti	ion regressi	on function			
Summary output	ıt							
Regression stati	stics							
Multiple R	0.952754							
R square	0.90774							
Adjusted R	0.876987							
square								
Standard error	0.554556							
Observations	5							
ANOVA								
	df	SS	MS	F	Significance, F			
Regression	1	9.077402	9.077402	29.51687	0.01224			
Residual	3	0.922598	0.307533					
Total	4	10						
	Coefficients	Standard	t Stat	P-value	Lower 95%	Upper	Lower	Upper
		error				95%	95.0%	95.0%
Intercept	-1.55026	4.158055	-0.37283	0.734057	-14.783	11.68253	-14.783	11.68253
SFC	0.077097	0.014191	5.432943	0.01224	0.031936	0.122258	0.031936	0.122258

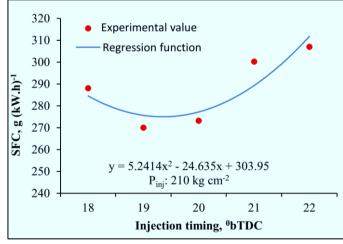


Fig. 5. Specific fuel consumption characteristics of diesel engines using diesel coconut oil blends

B15 fuel has a viscosity and high temperature, which reduces the spray penetration and decreases the spray cone angle, leading to an inefficient combustion mixture formation. This is one of the differences between B15 fuel and DO regarding physical and chemical properties. Therefore, it is

necessary to adjust the fuel B15 injection timing. Establish a similar to Eq. (14), the regression function as Eq. (15) for soot emissions. This function represents the rule for adjusting injection timing and its effect on diesel engine soot emissions when using a diesel-coconut oil blend (Figure 6).

$$y = 0.0964x^2 - 0.5396x + 7.388$$
, with reliability, $R^2 = 0.8453$ (15)

Table 13 presents the results of the variance analysis of ANOVA for regression data, Eq. (15). Table 13 shows that the regression function's *P* value is less than 0.05, which means that the data for the soot emissions are reliable. Changing the fuel injection timing means changing the ignition delay time. Ignition delay time is one of the most essential criteria, significantly impacting the combustion process, mechanical stress, engine noise, and exhaust [38]. Under the same injection conditions, fuel with high oxygen content and cetane value will reduce the ignition delay time. Therefore, when the engine uses B15 fuel, it is necessary to increase the injection timing compared to DO fuel to increase the ignition delay time.

Figure 6 shows that soot emission is significant at the injection timing of 18^o bTDC and low at 19 - 20^o bTDC; when the injection timing exceeds 20^o bTDC, it tends to increase. This is because soot is formed from an inefficient combustion mixture and incomplete combustion. At the time of late injection (injection near the top dead center), the short combustion delay time and low combustion temperature reduce the oxidation process, causing the amount of soot emitted to increase. When the injection is too early, the temperature and pressure in the cylinder are low, combined with the high viscosity and density of B15 fuel, which affects the formation of the combustion mixture and the incompletely evaporated fuel, causing a significant amount of soot to form.

ANOVA analysis results for the soot regression function								
Summary output								
Regression stat	istics							
Multiple R	0.988787							
R square	0.9777							
Adjusted R square	0.96655							
Standard error	0.236114							
Observations ANOVA	4							
	df	SS	MS	F	Significance, F			
Regression	1	4.8885	4.8885	87.68647	0.011213			
Residual	2	0.1115	0.05575					
Total	3	5						
	Coefficients	Standard error	t Stat	P-value	Lower 95%	Upper 95%	Lower 95.0%	Upper 95.0%
Intercept	-20.2125	4.349323	-4.64728	0.043316	-38.9261	-1.49889	-38.9261	-1.49889
Soot	5.99816	0.640548	9.364105	0.011213	3.242104	8.754216	3.242104	8.754216

Table 13

B15 fuel has the advantage of high oxygen content; when burning, it reduces the amount of soot formation. However, adjusting the fuel injection timing properly will create suitable conditions of temperature and pressure in the combustion chamber and appropriate ignition delay time, ensuring the formation of the mixture, good combustion, and reducing soot emissions.

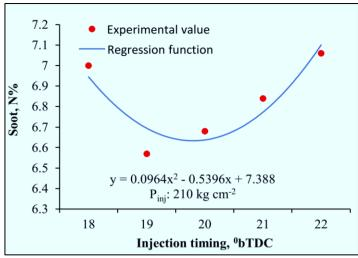


Fig. 6. Soot emissions characteristics of diesel engines using diesel-coconut oil blends

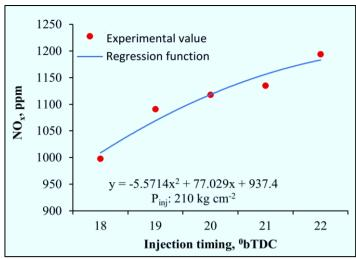
The regression function, Eq. (16), represents the rule for adjusting injection timing and its effect on diesel engine NO_x emissions when using a diesel-coconut oil blend (Figure 7).

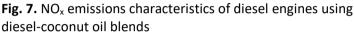
 $y = -5.5714x^2 + 77.029x + 937.4$, with reliability, $R^2 = 0.9434$ (16)

Table 14 presents the results of the variance analysis of ANOVA for regression data, Eq. (16). Table 14 shows that the regression function's *P* value is less than 0.05. Figure 7 shows that NO_x emissions increase as the fuel injection timing increases (early injection). This occurs because early fuel injection results in a longer ignition delay and intense combustion, leading to increased combustion temperatures. In addition, the diesel-coconut oil blend has a high oxygen content, which leads to increased NO_x emissions because NO_x develops when nitrogen combines with oxygen at high temperatures.

Table 14

ANOVA analysis results for the NO _x regression function								
Summary output								
Regression stati	stics							
Multiple R	0.957617							
R Square	0.917031							
Adjusted R	0.889375							
Square								
Standard error	0.525893							
Observations	5							
ANOVA								
	df	SS	MS	F	Significance, F			
Regression	1	9.170311	9.170311	33.15811	0.010407			
Residual	3	0.829689	0.276563					
Total	4	10						
	Coefficients	Standard	t Stat	P-value	Lower 95%	Upper	Lower	Upper
		error				95%	95.0%	95.0%
Intercept	-3.01217	4.176631	-0.7212	0.522912	-16.3041	10.27974	-16.3041	10.27974
NOx	0.020654	0.003587	5.758308	0.010407	0.009239	0.032069	0.009239	0.032069





The above observation is consistent with the observations of many previous studies [39]. In which, according to Kumar *et al.*, [39]. The ignition delay is the time between the start of fuel injection into the combustion chamber and the beginning of the combustion process. It determines the ignition quality according to the cetane number and the time required to mix the fuel with air and vaporize. When the injection is too early, the temperature in the combustion chamber is low, resulting in the fuel mixture being unable to ignite immediately but taking a while. This is the increase in the ignition delay, which leads to an increase in the formation of the fuel-air mixture, so the ignition process will be intense, causing the combustion temperature to increase.

Based on established mathematical functions, the injection timing is appropriate for the Yanmar 4CHE diesel engine when using a diesel-coconut oil blend at 19-20⁰ bTDC. The research results of a diesel engine using B15 mixed fuel combined with injection timing adjustment are compared with some studies on biofuels presented in Table 15.

Table 15

Comparison of diese	l engine characteristics	s when using B15 fuel with	other biofuels
	- 0		

Fuel	Results when used for diesel engines	Conditions	Note	
Waste cooking oil.	Improved economic and environmental indicators compared to diesel fuel.	Adjust IT to increase 4 ⁰ CA compared to IT of DO fuel.	Bari <i>et al.,</i> [22]	
K15 (15% Karanja and 85% diesel oil).	Thermal efficiency to grow and be equivalent to when the engine used DO fuel.	Adjust IT to increase 5 ⁰ CA compared to IT of DO fuel.	Siddalingappa et al., [25]	
Mixed fuel contains biodiesel (40%), n-heptane (10%), and diesel (50%).	Reduced hydrocarbon emissions the most.	Adjust IT and IP to increase compared to DO fuel.	Veeraraghavan <i>et</i> al., [26]	
20% Honge oil and 80% diesel (H20).	Soot emissions decreased.	Adjust IP to increase compared to DO (12.5%).	Belagur <i>et al.,</i> [40]	
Diesel fuel mixture mixed with orange skin powder (30% OSP).	CO, HC, and soot emissions were all reduced.	Adjust IP to increase compared to IP of DO fuel.	Purushothamana and Nagarajan [41]	
15% Coconut oil and 85% diesel (B15).	Soot emissions and specific fuel consumption decreased.	Adjust IT to increase about 1 - 2 ⁰ CA compared to IT of DO fuel.		

4. Conclusions

Diesel fuel mixed with vegetable oil (coconut oil) at a ratio of 15% coconut and 85% diesel oil can made as fuel for diesel engines. However, this requires an increase in the engine's fuel injection timing to improve the formation of a better combustion mixture. The experimental research results have established mathematical functions describing the rule of adjusting the injection timing of diesel-vegetable oil blends and the influence of injection timing on diesel engines' economic and environmental targets.

When a fishing vessel's Yanmar 4CHE diesel engine increased the injection timing by about 1-2 degrees of crankshaft angle (19-20⁰ bTDC) compared to traditional DO fuel injection timing (18⁰ bTDC) to use a diesel-vegetable oil blend (B15), the power increased (2.05-2.69%), the specific fuel consumption reduced (5.14-6.25%), and soot emissions decreased (4.57-6.14%) compared to not adjusted. That has contributed to reducing environmental pollution and improving economic targets for diesel engines. Other diesel engines with similar characteristics to the Yanmar 4CHE diesel engine can apply this research result when transitioning to using diesel-vegetable oil blends.

Acknowledgement

This research was not funded by any grant.

References

- [1] Pham, Minh Tuan, Nguyen Viet Linh Le, Huu Cuong Le, Thanh Hai Truong, and Dao Nam Cao. "A comprehensive review on the use of biodiesel for diesel engines." *International Journal of Renewable Energy Development* 12, no. 4 (2023): 720-740. <u>https://doi.org/10.14710/ijred.2023.54612</u>
- [2] Ahmad, Khurshid, and Prashant Saini. "Effect of butanol additive with mango seed biodiesel and diesel ternary blends on performance and emission characteristics of diesel engine." *Energy Sources, Part A: Recovery, Utilization,* and Environmental Effects 44, no. 4 (2022): 9988-10005. <u>https://doi.org/10.1080/15567036.2022.2143954</u>
- [3] Jayaraman, Jayaprabakar, Karthikeyan Alagu, Harish Venu, Prabhu Appavu, Nivin Joy, Parthipan Jayaram, and Anish Mariadhas. "Enzymatic production of rice bran biodiesel and testing of its diesel blends in a four-stroke CI engine." *Energy Sources, Part A: Recovery, Utilization, and Environmental Effects* 45, no. 2 (2023): 5340-5351. https://doi.org/10.1080/15567036.2019.1671554
- [4] Bona, Stefano, Giuliano Mosca, and Teofilo Vamerali. "Oil crops for biodiesel production in Italy." *Renewable Energy* 16, no. 1-4 (1999): 1053-1056. <u>https://doi.org/10.1016/S0960-1481(98)00370-X</u>
- [5] Altarazi, Yazan SM, Talal Yusaf, Jianglong Yu, Ezanee Gires, Mohd Fahmi Abdul Ghafir, and John Lucas. "A review of engine performance and emissions using single and dual biodiesel fuels: Research paths, challenges, motivations and recommendations." *Fuel* 326 (2022): 125072. <u>https://doi.org/10.1016/j.fuel.2022.125072</u>
- [6] Asokan, M. A., S. Senthur Prabu, Pushpa Kiran Kumar Bade, Venkata Mukesh Nekkanti, and Sri Sai Gopal Gutta. "Performance, combustion and emission characteristics of juliflora biodiesel fuelled DI diesel engine." *Energy* 173 (2019): 883-892. <u>https://doi.org/10.1016/j.energy.2019.02.075</u>
- [7] Abed, K. A., M. S. Gad, A. K. El Morsi, M. M. Sayed, and S. Abu Elyazeed. "Effect of biodiesel fuels on diesel engine emissions." *Egyptian Journal of Petroleum* 28, no. 2 (2019): 183-188. <u>https://doi.org/10.1016/j.ejpe.2019.03.001</u>
- [8] OECD, IEA. "Technology roadmap: Biofuels for transport. Paris, France: Organisation of Economic Cooperation and Development (OECD)." *International Energy Agency (IEA)* (2011).
- [9] Mai, Nghia Duc, Tuan Ho Duc, and Trung Dinh Pham. "Research on using vegetable oil-ethanol mixture as fuel for diesel engine driving generator." In E3S Web of Conferences, vol. 621, p. 02003. EDP Sciences, 2025. <u>https://doi.org/10.37934/arfmts.112.2.214229</u>
- [10] Belludi, Sumana Yajaman, Nagaraj Ramalingaya Banapurmath, Sadasivappa Suresh, Hiresadarahalli Bommappa Aravinda, Sushrut Shashidhar Halewadimath, Lakshmaiah Ranganatha Swamy, Chandramouli Vadlamudi, Sanjay Krishnappa, Nagesh Sampige Basavaraju. "Waste cooking oil biodiesel and their nanobiodiesel blends infused with Reduced Graphene Oxide (RGO) nanoparticles for diesel engine applications." Journal of Advanced Research in Fluid Mechanics and Thermal Sciences 114, no. 2 (2024): 15-31. https://doi.org/10.37934/arfmts.114.2.1531
- [11] Alptekin, Ertan, Hüseyin Şanlı, and Mustafa Canakcı. "Effects of biodiesel fuels produced from vegetable oil and waste animal fat on the characteristics of a TDI diesel engine." *European Journal of Technique (EJT)* 12, no. 1 (2022): 36-42. <u>https://doi.org/10.36222/ejt.1013758</u>

- [12] M'hamed, Beriache, Hadj Henni Moustefa, Leila Mokhtar Saïdia, Bassam Gamal Nasser Muthanna, Ahmad Tajuddin Mohamad, and Nor Azwadi Che Sidik. "Experimental evaluation of the performance of a diesel engine feeding with ethanol/diesel and methanol/diesel." *Journal of Advanced Research in Experimental Fluid Mechanics and Heat Transfer* 15, no. 1 (2024): 14-27. <u>https://doi.org/10.37934/arefmht.15.1.1427</u>
- [13] Jikol, Favian, Mohd Zaid Akop, Yusmady Mohamed Arifin, Mohd Azli Salim, and Safarudin Gazali Herawan. "Evaluation of various loads on the tribological performance of palm oil biodiesel-based lubricant using the ball-ondisc tribometer." Jurnal Tribologi 43 (2024): 104-119. <u>https://doi.org/10.37934/arfmts.114.2.6679</u>
- [14] Duraisamy, Boopathi, Kandasamy Velmurugan, VS Karuppannan Venkatachalapathy, Subramanian Thiyagarajan, and Edwin Geo Varuvel. "Effect of amyl alcohol addition in a CI engine with Prosopis juliflora oil-an experimental study." *Energy Sources, Part A: Recovery, Utilization, and Environmental Effects* (2021): 1-15. <u>https://doi.org/10.1080/15567036.2021.1996489</u>
- [15] Khalid, Amir, A. S. A. Tajuddin, N. Jaat, B. Manshoor, I. Zaman, S. A. A. Hadi, and R. S. Nursal. "Performance and emissions of diesel engine fuelled with preheated biodiesel fuel derived from crude palm, jatropha, and waste cooking oils." *International Journal of Automotive and Mechanical Engineering* 14, no. 2 (2017): 4273-4284. <u>https://doi.org/10.15282/ijame.14.2.2017.12.0341</u>
- [16] Ilham, Zul. "Biomass classification and characterization for conversion to biofuels." In Value-Chain of Biofuels, p. 69-87. Elsevier, 2022. <u>https://doi.org/10.1016/B978-0-12-824388-6.00014-2</u>
- [17] Elkelawy, Medhat, Hagar Alm-Eldin Bastawissi, Khaled Khodary Esmaeil, Ahmed Mohamed Radwan, Hitesh Panchal, Kishor Kumar Sadasivuni, Deepalekshmi Ponnamma, and Rashmi Walvekar. "Experimental studies on the biodiesel production parameters optimization of sunflower and soybean oil mixture and DI engine combustion, performance, and emission analysis fueled with diesel/biodiesel blends." *Fuel* 255 (2019): 115791. <u>https://doi.org/10.1016/j.fuel.2019.115791</u>
- [18] Gad, M. S., A. S. El-Shafay, and HM Abu Hashish. "Assessment of diesel engine performance, emissions and combustion characteristics burning biodiesel blends from jatropha seeds." *Process Safety and Environmental Protection* 147 (2021): 518-526. <u>https://doi.org/10.1016/j.psep.2020.11.034</u>
- [19] Fayad, Mohammed Ali, Asifa Mohammed, Raghad Rahman Mahdi, Hussain Ali Hussain, Salman Hussien Omran, and Azher Mouhsen Abed. "The impact of incorporating egr rates and coconut biodiesel on morphological characteristics of particulate matter in a compression ignition diesel engine." <u>https://doi.org/10.37934/arfmts.119.1.134145</u>
- [20] Hiroyasu, Hiro. "Structure of fuel sprays and the combustion processes in diesel engines." In *The 1998 Fall Technical Conference of the ASME Internal Combustion Engine Division. Part 1(of 3)*, p. 3-15. 1998.
- [21] Bari, Saiful. *Diesel engine Combustion, emissions and condition monitoring*. Intech, 2013 under CC BY 3.0 license. https://doi.org/10.5772/2782
- [22] Bari, Saiful, C. W. Yu, and T. H. Lim. "Effect of fuel injection timing with waste cooking oil as a fuel in a direct injection diesel engine." *Proceedings of the Institution of Mechanical Engineers, Part D: Journal of Automobile Engineering* 218, no. 1 (2004): 93-104. <u>https://doi.org/10.1243/095440704322829209</u>
- [23] Pachiannan, Tamilselvan, Wenjun Zhong, Dhinesh Balasubramanian, Mohammed Ali Alshehri, Arivalagan Pugazhendhi, and Zhixia He. "Enhancing engine performance, combustion, and emission characteristics through hydrogen enrichment in n-pentanol/diesel blends: A study on advanced combustion strategies for reduced emissions." *International Journal of Hydrogen Energy* 98 (2025): 741-750. https://doi.org/10.1016/j.ijhydene.2024.12.005
- [24] Hartmann, Ricardo, Nury Garzon, Eduardo Hartmann, Amir Oliveira, and Edson Bazzo. "Vegetable oils of soybean, sunflower and tung as alternative fuels for compression ignition engines." *International Journal of Thermodynamics* 16, no. 2 (2013): 87-96. <u>http://doi.org/10.5541/ijot.455</u>
- [25] Siddalingappa R, Hotti, and Hebbal Omprakash. "Performance and combustion characteristics of single cylinder diesel engine running on karanja oil/diesel fuel blends." *Engineering* 2011 (2011). <u>https://doi.org/10.4236/eng.2011.34042</u>
- [26] Veeraraghavan, Sakthimurugan, Kumaran Palani, Melvin Victor De Poures, and S. Madhu. Evaluation of waste transformer oil biodiesel blend with n-heptane additives for engine performance under variable injection pressure and timing. No. 2024-01-5223. SAE Technical Paper, 2024. <u>https://doi.org/10.4271/2024-01-5223</u>
- [27] Shaikh, Sardar Mansoor, and Sanjeevkumar V. Khandal. "Performance evaluation of common rail direct injection engine run on biodiesel of used temple oil using response surface methodology." SAE International Journal of Engines 17, no. 03-17-08-0062 (2024). <u>https://doi.org/10.4271/03-17-08-0062</u>
- [28] Agarwal, Avinash Kumar, and Atul Dhar. "Experimental investigations of performance, emission and combustion characteristics of Karanja oil blends fuelled DICI engine." *Renewable Energy* 52 (2013): 283-291. <u>https://doi.org/10.1016/j.renene.2012.10.015</u>

- [29] Winangun, Kuntang, Yoyok Winardi, Indah Puspitasari, Nanang Suffiadi Akhmad, Rizki Dwi Ardika, and Salih Ozer. "Reducing exhaust emissions from palm oil biodiesel diesel engines by adding hydrogen gas." *Automotive Experiences* 7, no. 3 (2024): 502-512. <u>https://doi.org/10.31603/ae.12404</u>
- [30] Gad, M. S., and Ahmed Alenany. "Forecasting the performance and emissions of a diesel engine powered by waste cooking biodiesel with carbon nano additives using tree-based, least square boost and Gaussian regression models." *Fuel* 385 (2025): 134073. <u>https://doi.org/10.1016/j.fuel.2024.134073</u>
- [31] Kannan, K., and M. Udayakumar. "Experimental study of the effect of fuel injection pressure on diesel engine performance and emission." *ARPN Journal of Engineering and Applied Sciences* 5, no. 5 (2010): 42-45.
- [32] Prasad, U. S. V., K. Madhu Murthy, and G. Amba Prasad Rao. "Influence of fuel injection parameters of DI diesel engine fuelled with biodiesel and diesel blends." In *International Conference on Mechanical, Automobile and Robotics Engineering*. 2012.
- [33] Tuan, Ho Duc, and Mai Duc Nghia. "Development of biofuel for diesel engines of the fishing vessels from coconut oil." In E3S Web of Conferences, vol. 364, p. 03001. EDP Sciences, 2023. https://doi.org/10.1051/e3sconf/202336403001
- [34] Tschöke, Helmut, and Klaus Mollenhauer, eds. *Handbook of diesel engines*. Springer, 2010. https://doi.org/10.1007/978-3-540-89083-6
- [35] Zhang, Zhihui, Zhepeng Zheng, Chenxia Suo, and Yong Yang. "Empirical analysis on multiple regression modeling method of compositional data." *Modelling, Measurement & Control. D: Manufacturing, Management, Human & Socio-Economic Problems* 39, no. 1 (2018). <u>https://doi.org/10.18280/mmc_d.390104</u>
- [36] Cai, Kai-Yuan. Software Defect and Operational Profile Modeling. Vol. 4. Springer Science & Business Media, 2012.
- [37] Noor, CW Mohd, M. M. Noor, and R. Mamat. "Biodiesel as alternative fuel for marine diesel engine applications: A review." *Renewable and Sustainable Energy Reviews* 94 (2018): 127-142. https://doi.org/10.1016/j.rser.2018.05.031
- [38] Zhang, Yanhui, Sheng Gao, Zhiqing Zhang, Weiqing Li, Tao Yuan, Dongli Tan, Lin Duan, and Guanhua Yang. "A comprehensive review on combustion, performance and emission aspects of higher alcohols and its additive effect on the diesel engine." *Fuel* 335 (2023): 127011. <u>https://doi.org/10.1016/j.fuel.2022.127011</u>
- [39] Kumar, Niraj, Kaliyan Mathiyazhagan, V. Raja Sreedharan, and Abul Kalam, eds. Advancement in Oxygenated Fuels for Sustainable Development: Feedstocks and Precursors for Catalysts Synthesis. Elsevier, 2022. https://doi.org/10.1016/C2020-0-03252-4
- [40] Belagur, Venkanna Krishnamurthy, Venkataramana Reddy, and Swati B. Wadawadagi. "Effect of injection pressure on performance, emission and combustion characteristics of direct injection diesel engine running on blends of pongamia pinnata linn (Honge oil) oil and diesel fuel." *Agricultural Engineering International: CIGR Journal* (2009).
- [41] Purushothaman, K., and G. Nagarajan. "Effect of injection pressure on heat release rate and emissions in Cl engine using orange skin powder diesel solution." *Energy Conversion and Management* 50, no. 4 (2009): 962-969. <u>https://doi.org/10.1016/j.enconman.2008.12.030</u>